

# English Language Arts



2008

English Language Arts 9 ISBN 978-1-897211-74-8 1. Language arts (Middle school) - Saskatchewan - Curricula. 2. Competency-based education -Saskatchewan. Saskatchewan. Ministry of Education. Curriculum and E-Learning. Humanities Unit. All rights are reserved by the original copyright owners.

## **Table of Contents**

Acknowledgementsiii
Introduction1
Core Curriculum
Broad Areas of Learning 2
Building Lifelong Learners2
Building a Sense of Self and Community2
Building Engaged Citizens2
Cross-curricular Competencies
Developing Thinking
Developing Identity and Interdependence
Developing Literacies
Developing Social Responsibility4
Aim and Goals of K-12 English Language Arts4
Questions Derived from the Aim and Goals5
An Effective English Language Arts Program7
Focuses on Grade-specific Outcomes9
Provides Meaningful Contexts12
Encourages Inquiry, Questioning, and Efficacy
Focuses on Language22
Teaches Critical and Powerful Learning Strategies
Includes a Range of Texts
Outcomes and Indicators
Assessment and Evaluation of Student Learning
Connections with Other Areas of Study56
Glossary57
References60
Feedback Form

## **Acknowledgements**

The Ministry of Education wishes to acknowledge the professional contributions and advice given by the following members of the Middle Level English Language Arts Reference Committee in the development of *English Language Arts: A Curriculum Guide for the Middle Level (Grades 6-9)* (Saskatchewan Learning, INTERIM June 2006). This curriculum is based on the interim curriculum guide.

Michelle Batiuk Saskatchewan Teachers' Federation Melfort and Unit Comprehensive Collegiate Melfort, Saskatchewan

Jennifer Bentz Student Bedford Road School Saskatoon, Saskatchewan

Maureen Braun Saskatchewan Teachers' Federation Herbert School Herbert, Saskatchewan

Bev Brenna Consultant Saskatoon Public School Division Saskatoon, Saskatchewan

Meredith Cherland University of Regina Faculty of Education Regina, Saskatchewan

Marion Evans Saskatchewan Teachers' Federation Winston Churchill School Lloydminster, Saskatchewan Trevor Gambell University of Saskatchewan Department of Curriculum Studies Saskatoon, Saskatchewan

Rhae-Ann Holoien Saskatchewan Teachers' Federation Davison School Melville, Saskatchewan

Patricia Jamison Consultant Saskatoon Public School Division Saskatoon, Saskatchewan

Josy Roske Saskatchewan Teachers' Federation Churchill High School La Ronge, Saskatchewan

Geoffrey Shumilak Student North Battleford Comprehensive High School North Battleford, Saskatchewan

Sharon Stoll Saskatchewan Teachers' Federation North Valley High School Lemberg, Saskatchewan

The Ministry of Education also wishes to thank many others who contributed to the development of this curriculum:

- First Nations teachers
- university faculties
- other educators and reviewers.

This curriculum is also based on the Western and Northern Canadian Protocol (WNCP) *The Common Curriculum Framework for English Language Arts (Kindergarten to Grade 12)* (1998).

## Introduction

English language arts (ELA) is a Required Area of Study in Saskatchewan's Core Curriculum. The purpose of this curriculum is to outline the provincial requirements for Grade 9 English Language Arts.

#### **Time Allotment**

The Saskatchewan Ministry of Education has established a provincial policy for the amount of time that must be allocated to language arts instruction at each grade level. The required time allotted to Grade 9 is as follows:

300 minutes per week or approximately 60 minutes each day

#### **Curriculum Contents**

This curriculum provides the intended learning outcomes that Grade 9 students are expected to achieve in English language arts by the end of the year. Indicators are included to provide the breadth and depth of what students should know and be able to do in order to achieve the outcomes.

The learning experiences planned for students will support student achievement of the provincial Goals of Education through attending to the Broad Areas of Learning for Saskatchewan and the Cross-curricular Competencies described on the following pages.

The English language arts curriculum provides:

- direction for supporting student achievement of the Broad Areas of Learning and the Cross-curricular Competencies
- the K-12 aim and goals for English language arts in Saskatchewan
- characteristics of an effective English language arts program
- Grade 9 English Language Arts outcomes and indicators
- sample assessment and evaluation criteria for outcomes in English language arts
- connections with other areas of study.

Additional support resources will appear online.

## **Core Curriculum**

Core Curriculum is intended to provide all Saskatchewan students with an education that will serve them well regardless of their choices after leaving school. Through its various components and initiatives, Core Curriculum supports the achievement of the Goals of Education for Saskatchewan. For current information regarding Core Curriculum, please refer to *Core Curriculum: Principles, Time Allocations, and Credit Policy* (August 2007) found on the Saskatchewan Ministry of Education website.

## **Broad Areas of Learning**

There are three Broad Areas of Learning that reflect Saskatchewan's Goals of Education. K-12 English language arts contributes to the Goals of Education through helping students achieve knowledge, skills, and attitudes related to these Broad Areas of Learning.

## **Building Lifelong Learners**

Students who are engaged in constructing and applying English language arts knowledge naturally build a positive disposition towards learning. Throughout their study of English language arts, students gain understandings, skills, and strategies to become more competent and confident language users.

## **Building a Sense of Self and Community**

To learn English language arts, students need to not only use the English language but also to interact with each other. Through the English language arts, students learn about themselves, others, and the world around them. They use language to define who they are and to explore who they might become. They use language to interact and respond effectively with others and to build community.

## **Building Engaged Citizens**

In the English language arts, students learn how language can empower them to make a difference in their personal, peer, family, and community lives. Language gives them a sense of agency and an ability to make a difference in their community and the world in which they live.

## Related to the following Goals of Education:

- Basic Skills
- Lifelong Learning
- Self Concept Development
- Positive Lifestyle

## *Related to the following Goals of Education:*

- Understanding and Relating to Others
- o Self Concept Development
- Positive Lifestyle
- Spiritual Development

## *Related to the following Goals of Education:*

- Understanding and Relating to Others
- Positive Lifestyle
- Career and Consumer Decisions
- Membership in Society
- Growing with Change

## **Cross-curricular Competencies**

The cross-curricular competencies are four interrelated areas containing understandings, values, skills, and processes which are considered important for learning in all areas of study. These competencies reflect the Common Essential Learnings and are intended to be addressed in each area of study at each grade level.

## **Developing Thinking**

Learners construct knowledge to make sense of the world around them. They develop understanding by building on what is already known. This key competency concerns the ability to make sense of information, experiences, and ideas through thinking contextually, critically, and creatively. English language arts is inquiry-based, and students use their language and thinking skills to explore a range of topics, issues, and themes.

## **Developing Identity and Interdependence**

The ability to act autonomously in an interdependent world requires an awareness of the natural environment, of social and cultural expectations, and of the possibilities for individual and group accomplishments. It assumes the possession of a positive self-concept and the ability to live in harmony with others and with the natural and constructed world. Achieving this competency requires understanding, valuing, and caring for oneself; understanding, valuing, and respecting human diversity and human rights and responsibilities; and understanding and valuing social and environmental interdependence and sustainability. English language arts requires students to explore ideas and issues of identity, social responsibility, diversity, sustainability, and efficacy. Students study texts and ideas about personal and philosophical; social, historical, and cultural; imaginative and literary; communicative; and environmental and technological topics.

## **Developing Literacies**

Literacies are multi-faceted and provide a variety of ways, including the use of various language systems and media, to interpret the world and express understanding of it. Literacies involve the evolution of interrelated skills, strategies, and knowledge that facilitate an individual's ability to participate fully and equitably in a variety of roles and contexts – school, home, and local and global communities. To achieve this

- thinking and learning contextually
- thinking and learning creatively
- thinking and learning critically.
- understanding, valuing, and caring for oneself
- understanding, valuing, and respecting human diversity and human rights and responsibilities
- understanding and valuing social, economic, and environmental interdependence and sustainability.

- constructing knowledge related to various literacies
- exploring and interpreting the world through various literacies
- expressing understanding and communicating meaning using various literacies.

competency requires developing skills, strategies, and knowledge related to various literacies in order to explore and interpret the world and communicate meaning. English language arts requires students to use different literacies, including language literacy, effectively and contextually to represent ideas and understanding in multiple, flexible ways.

## **Developing Social Responsibility**

Social responsibility is how people positively contribute to their physical, social, and cultural environments. It requires the ability to participate with others in accomplishing shared or common goals. This competency is achieved through using moral reasoning processes, engaging in communitarian thinking and dialogue, and contributing to the well-being of others and the natural world. Socially responsible learners contribute to their physical, social, and cultural environments. In English language arts, students explore their social responsibility and work toward common goals to improve the lives of others and the natural and constructed world.

## Aim and Goals of K-12 English Language Arts

The K-12 **aim** of the Saskatchewan English language arts curricula is to help students understand and appreciate language, and to use it confidently and competently in a variety of situations for learning, communication, work, life, and personal satisfaction.

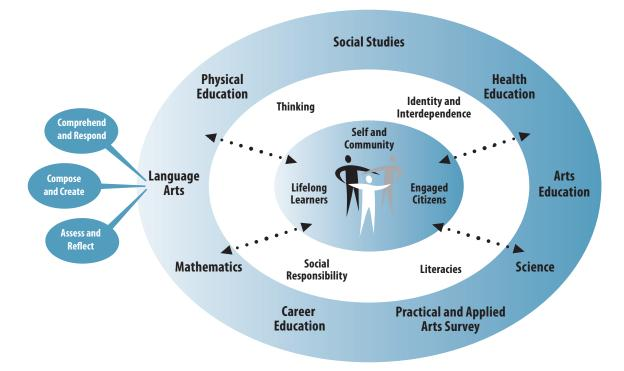
**Goals** are broad statements identifying what students are expected to know and be able to do upon completion of study in a particular subject (e.g., English language arts). The K-12 goals of the Saskatchewan English language arts curricula are to:

- 1. **Comprehend and Respond (CR)**. Students will extend their abilities to view, listen to, read, comprehend, and respond to a range of contemporary and traditional grade-level texts in a variety of forms (oral, print, and other texts) from First Nations/Métis and other cultures for a variety of purposes including for learning, interest, and enjoyment. (Refer also to sidebar.)
- 2. **Compose and Create (CC)**. Students will extend their abilities to represent, speak, and write to explore and present thoughts, feelings, and experiences in a variety of forms for a variety of purposes and audiences. (Refer also to sidebar.)

- using moral reasoning processes
- engaging in communitarian thinking and dialogue
- contributing to the wellbeing of self, others, and the natural world.

Students will also develop their abilities in using and learning about the appropriate before, during, and after strategies, and the pragmatic, textual, syntactical, semantic/lexical/ morphological, graphophonic, and other language and communication cues and conventions. (See Glossary.) 3. Assess and Reflect (AR). Students will assess their own language skills; discuss the skills of effective viewers, representers, listeners, speakers, readers, and writers; and set goals for future improvement.

These goals, while reflecting what is important in English language arts, also provide "throughlines" to and from Crosscurricular Competencies and the Broad Areas of Learning. Teachers need to ensure that the "throughlines" from each subject area are considered when planning and teaching.



# Questions Derived from the Aim and Goals

The questions on the following page focus on the long-term abilities associated with the overall purpose and K-12 goals for the English language arts program. They recur in and give an overall focus to all instruction, assessment, and evaluation in English language arts.

#### **Comprehend and Respond (CR):**

- What is this text saying? Explicitly? Implicitly?
- How was it created?
- What forms and conventions were used?
- In what context and for what purpose was the text created?
- How can I interpret the text?
- What evidence do I have to support this interpretation?
- What does this text have to say about identity, social responsibility, and efficacy (making a difference)?
- Whose voices are heard and whose are not?
- Why are viewing, listening, and reading important?

#### Compose and Create (CC):

- What do I know, and how can I express that?
- How can I best express these ideas for this audience and purpose?
- What forms can I use? What are the conventions of those forms?
- How can I communicate most clearly and effectively?
- Do my messages demonstrate a deep understanding of the subject matter?
- Are my compositions and presentations well-crafted, fully developed, coherent, and appropriate to my purpose and audience?
- To what extent is the voice, pen, screen mightier than the sword?

#### Assess and Reflect (AR):

- Why is effective language usage and effective communication important?
- What are the characteristics of effective viewers, listeners, readers, representers, speakers, and writers? What do they do, feel, look like, or sound like?
- What are my teacher's and my personal expectations for viewing, listening, reading, representing, speaking, and writing?
- What are my personal goals for becoming a more effective viewer, listener, reader, representer, speaker, and writer? How will I achieve them?

## An Effective English Language Arts Program

An English language arts program is effective when it is purposeful, dynamic, fulfilling, and authentic. This curriculum invites and challenges educators to think about education, schooling, and English language arts as it might be, rather than the way they might know it to be. How can schooling and English language arts be more purposeful, dynamic, fulfilling, and authentic? How can it help students become competent, confident users of the English language and, at the same time, become knowledgeable about themselves, their community, and the world as a whole in a deep and meaningful way? How can it help them find fulfillment, be socially responsible, and act in ways that will make their community and world better places? How can it help them become effective self-directed, self-regulated, strategic, and collaborative learners to meet the demands of personal, social, work, and global life in the 21st century?

"When a learner makes connections and learning takes place, it is because of focused teaching ...." (Fullan, Hill, & Crévola, 2006, p. 34). Focused teaching requires:

- a detailed map of what is expected that students will know and be able to do, clearly stated in outcomes and associated indicators
- a detailed knowledge of how best to teach to these learning outcomes in the classroom, including explicit teaching strategies and methods and classroom routines
- a set of powerful and aligned assessment and evaluation tools tied to the outcomes (Fullan, Hill, & Crévola, 2006, pp. 36-37).

This curriculum is designed to be the starting point for the detailed map, knowledge, and assessment and evaluation tools that teachers must know and understand in order to help students learn effectively through the English language arts. It is the starting point that will allow English language arts teachers "to develop and deepen students' understanding of important ideas and a process in the discipline[s] equipping them to transfer their learning in meaningful and effective ways, and cultivating lifelong habits of mind" (Wiggins & McTighe, 2007, p. 13).

Language literacy is the foundation to a lifelong learning process that empowers individuals to draw on the gifts of mind, body, heart, and spirit toward the fulfillment of personal and family life and community responsibility.

Language literacy involves a continuum of interrelated skills, practices, and learnings that contribute to the development of an individual's ability to understand, communicate, and participate in a variety of roles (e.g., parent, citizen, and worker) and settings (e.g., in the home, at work, in education, and in the community). These include listening and speaking, reading and writing, viewing and representing. (Saskatchewan Literacy Commission, 2004, p. 1)

# English Language Arts 9

What ELA Is	What ELA Is Not
Using visual, multimedia, oral, and written communication competently, appropriately, and effectively for a range of purposes	Using only print resources with a fictional emphasis for a limited range of purposes (usually isolated to a school task)
Recognizing the central role of language in communicating, thinking, and learning	Letting "literature" drive the program
Setting meaningful and relevant contexts for teaching and learning including connections to students' experiences, knowledge, and personal and cultural identity	Giving isolated language activities and using unrelated texts
Helping students know what and why they are learning and doing something (i.e., outcomes, indicators, and exemplars)	Having only teacher awareness of the outcomes and not sharing them with students
Teaching and learning for "deep understanding" (including using compelling questions as a focus)	Asking and answering solely teacher-directed questions
Making meaning of ideas or information received (when viewing, listening, and reading)	Answering knowledge/comprehension questions, individually, after reading print texts
Creating meaning for themselves and others (through representing, speaking, and writing)	Using only limited forms of communicating, usually writing
Using critical, creative, and metacognitive processes to make sense of ideas, information, and experiences	Accessing and accepting isolated information at face value
Creating, critiquing, and applying knowledge, not just "having" it	Gaining knowledge but not using it
Participating, contributing, and making connections to the world beyond the classroom	Not considering the implications of issues within the broader community
Questioning students' assumptions about the world and their place in it	Accepting a Eurocentric and complacent view of the world
Using a variety of strategies (e.g., Before, During, and After) depending upon the task	Following only teacher-directed skills and strategies and spending time on isolated skill and drill
Understanding how language really works (e.g., discourse, registers, sociolinguistic features and functions, cues and conventions) and consciously using "grammatical" conventions for purpose and effect	Learning "grammar" for "grammar's" sake
Engaging in inquiry learning	Doing a project or, if time permits, a series of activities to bring closure
Recognizing and respecting a range of worldviews	Not thinking critically about whose worldview is presented
Using assessment and evaluation to guide and improve learning and provide opportunities to reflect, monitor, self-assess, and set targets for learning	Not reflecting on or analyzing own progress
Showing proof of learning	Avoiding any accountability for own learning
Reflecting on own learning and literacy	Assuming that the responsibility for learning and literacy lies with the teacher
Developing the disposition to lifelong learning	Setting short-term goals for learning (e.g., "Is it on the test?")
Using contemporary technologies to learn and to document understanding	Using limited or inappropriate technology for technology's sake

Through a "deep" understanding of this curriculum (Fullan, Hill, & Crévola, 2006) and knowing when to use effective instructional, assessment, and classroom management strategies based on sound research (Marzano, 2007), English language arts teachers can help all students become competent and confident language users.

#### An Effective English Language Arts Program:

- focuses on grade-specific outcomes
- provides meaningful contexts
- encourages inquiry, questioning, and efficacy
- focuses on language
- · teaches critical and powerful learning strategies
- includes a range of texts.

#### **Focuses on Grade-specific Outcomes**

An effective English language arts program focuses on gradespecific curricula outcomes. Student learning **outcomes** describe what students will learn in a particular discipline over a specific time frame (e.g., Grade 9). They specify the skills, knowledge, and attitudes that students are expected to know and be able to demonstrate.

#### **Critical Characteristics of Outcomes and Indicators**

#### **Outcomes:**

- focus on what students will learn rather than what teachers will teach
- specify the skills, strategies, abilities, understandings, and knowledge students are expected to be able to demonstrate
- are observable, assessable, and attainable
- are grade and subject-specific
- are supported by indicators which provide the breadth and depth of expectations
- · are written using action-based verbs
- identify the most important understandings and abilities to be developed in the specific grade level
- guide course, unit, and lesson planning.

#### Indicators:

- are a representative list of what students need to know and/or be able to do in order to achieve an outcome
- · represent the breadth and the depth of the outcome

Note: Additional and/or alternative indicators may be developed but they must be reflective of and consistent with the breadth and depth that is defined by the given indicators.

#### **English Language Arts Goals and Outcomes Overview**

Note: a=first semester; b=second semester

Comprehend and Respond (CR). Students will extend their abilities to view, listen to, read, comprehend, and respond to a range of contemporary and traditional grade-level texts from First Nations, Métis, and other cultures in a variety of forms (oral, print, and other texts) for a variety of purposes including for learning, interest, and enjoyment.

**CR9.1a** View, listen to, read, comprehend, and respond to a variety of texts that address identity (e.g., The Search for Self), social responsibility (e.g., Our Shared Narratives), and efficacy (e.g., Doing the Right Thing).

**CR9.1b** View, listen to, read, comprehend, and respond to a variety of texts that address identity (e.g., Exploring Loyalty, Love, and Relationships), social responsibility (e.g., Equal Opportunity), and efficacy (e.g., Surviving and Conquering).

**CR9.2a and CR9.2b** Select and use appropriate strategies to construct meaning before (e.g., formulating focus questions), during (e.g., adjusting rate to the specific purpose and difficulty of the text), and after (e.g., analyzing and evaluating) viewing, listening, and reading.

**CR9.3a and CR9.3b** Use pragmatic (e.g., language suitable for intended audience), textual (e.g., author's thesis or argument, how author organized text to achieve unity, coherence, and effect), syntactic (e.g., parallel structures), semantic/lexical/morphological (e.g., connotation and denotation), graphophonic (e.g., common spellings and variants for effect or dialect), and other cues (e.g., fonts, colour) to construct and to confirm meaning.

**CR9.4a** View and demonstrate comprehension and evaluation of visual and multimedia texts including illustrations, maps, charts, graphs, pamphlets, photography, art works, video clips, and dramatizations to glean ideas suitable for identified audience and purpose.

**CR9.4b** View and demonstrate comprehension of visual and multimedia texts to synthesize and summarize ideas from multiple visual and multimedia sources.

**CR9.5a** Listen purposefully to understand, analyze, and evaluate oral information and ideas from a range of texts including conversations, discussions, interviews, and speeches.

**CR9.5b** Listen purposefully to understand, analyze, and evaluate oral information and ideas from a range of texts including directions and speeches, recognizing train of thought, main points, and presentation techniques.

**CR9.6a and CR9.6b** Read and demonstrate comprehension and interpretation of grade-level appropriate texts including traditional and contemporary prose fiction, poetry, and plays from First Nations, Métis, and other cultures to develop an insightful interpretation and response.

**CR9.7a and CR9.7b** Read independently and demonstrate comprehension of a variety of information texts including expository essays, historical accounts, news articles, and scientific writing.

**CR9.8a and CR9.8b** Read grade 9 appropriate texts to increase fluency and expression (150+wcpm orally; 215-260 silently).

Compose and Create (CC). Students will extend their abilities to speak, write, and use other forms of representation to explore and present thoughts, feelings, and experiences in a variety of forms for a variety of purposes and audiences.

**CC9.1a** Create various visual, multimedia, oral, and written texts that explore identity (e.g., The Search for Self), social responsibility (e.g., Our Shared Narratives), and efficacy (e.g., Doing the Right Thing).

**CC9.1b** Create various visual, multimedia, oral, and written texts that explore identity (e.g., Exploring Loyalty, Love, and Relationships), social responsibility (e.g., Equal Opportunity), and efficacy (e.g., Surviving and

**CC9.2a and CC9.2b** Create and present an individual researched inquiry project related to a topic, theme, or issue studied in English language arts.

**CC9.3.a and CC9.3b** Select and use appropriate strategies to communicate meaning before (e.g., considering and valuing own observations, experiences, ideas, and opinions as sources for ideas), during (e.g., shaping and reshaping drafts with audience and purpose in mind), and after (e.g., ensuring that all parts support the main idea or thesis) speaking, writing, and other representing activities.

**CC9.4a and CC9.4b** Use pragmatic (e.g., inclusive language that supports people across cultures, genders, ages, and abilities), textual (e.g., strong leads, coherent body, and effective endings), syntactic (e.g., subordination to show more precisely the relationships between ideas), semantic/lexical/morphological (e.g., both the denotative and connotative meaning of words), graphophonic (e.g., knowledge of spelling patterns and rules to identify, analyze, and correct spelling errors), and other cues (e.g., combine print and visuals to enhance presentations) to construct and to communicate meaning.

**CC9.5a** Create and present a variety of visual and multimedia presentations to best represent message for an intended audience and purpose.

**CC9.5b** Create and present a variety of visual and multimedia presentations including addressing various audiences for one proposal.

**CC9.6a and CC9.6b** Use oral language to interact purposefully, confidently, and appropriately in a variety of situations including participating in one-to-one, small group, and large group discussions (e.g., prompting and supporting others, solving problems, resolving conflicts, building consensus, articulating and explaining personal viewpoint, discussing preferences, speaking to extend current understanding, celebrating special events and accomplishments).

**CC9.7a and CC9.7b** Use oral language intentionally to express a range of information and ideas in formal and informal situations including dramatic readings of poems, monologues, scenes from plays, and stories and presenting reasoned arguments of opposing viewpoints.

**CC9.8a** Write to describe (a profile of a character), to narrate (a narrative essay), to explain and inform (a researched report), and to persuade (a review).

**CC9.8b** Write to describe (a description of a scene), to narrate (a personal essay), to explain and inform (a multi-paragraph letter), and to persuade (a letter to the editor).

**CC9.9a and CC9.9b** Experiment with a variety of text forms (e.g., debates, meetings, presentations to unfamiliar audiences, poetry, précis, short script, advice column, video documentary, comic strip) and techniques (e.g., tone, persona, point of view, imagery, dialogue, figurative language).

Assess and Reflect on Language Abilities (AR). Students will extend their abilities to assess and reflect on their own language skills, discuss the skills of effective viewers, representers, listeners, speakers, readers, and writers, and set goals for future improvement.

**AR9.1a and AR9.1b** Assess personal strengths and needs as a viewer, listener, reader, representer, speaker, and writer and contributions to the community of learners, and develop goals based on assessment and work toward them.

AR9.2a and AR9.2b Assess own and others' work for clarity, correctness, and impact.

Each outcome is supported by indicators which provide the breadth and depth of the expectations for the outcomes. The outcomes and their indicators are listed on pages 33-50. Teachers are encouraged to build upon outcomes in the previous grades and provide scaffolding to support student achievement of the Grade 9 outcomes.

#### **Provides Meaningful Contexts**

An effective ELA program provides **meaningful contexts** for students to learn about language. The English language arts program is designed for students to extend their language skills and strategies and become competent and confident users of all six language arts strands through many opportunities to view and represent, listen and speak, and read and write in meaningful contexts.

If students are to become lifelong learners, develop a sense of self and connection to others, and become engaged citizens and achieve the cross-curricular competencies and the outcomes for English language arts, students require meaningful, authentic contexts for learning. Students need many opportunities to explore questions and concerns about themselves and about the world.

The following contexts provide a focus to language learning and give students an opportunity to explore **big ideas** (i.e., overarching understandings) that have enduring values beyond the classroom:

- A personal and philosophical focus or context gives students opportunities to explore their identity and their self-concept. The development of the learning spirit inside each student comes from the heart and mind connection that is revealed through each student's reflection on personal feelings, self-image, influential life forces, ideas, belief systems, values, and ways of knowing. Who am I, what is my place, and where am I going? What does the future hold for me?
- A social, cultural, and historical focus or context gives students opportunities to explore relationships with others, community, culture, customs, other ways of knowing, national and international events and issues, and the history of humanity. What are my rights and responsibilities in communities, cultures, and economies? How and who am I in relation to communities, cultures, and economies? How am I defined by these relationships?
- An imaginative and literary focus or context gives students opportunities to use their intuition and imagination to explore alternative worlds and possibilities; different types of classical and contemporary genres including fantasy, science fiction, and humour; and particular authors. How do I use my imagination and intuition and that of others to understand and relate to people, the community, the world,

and society in a positive way? How do I foster imaginative ideas of self and others? How do I use intuitive hunches to support creative problem solving or inquiry approaches?

- A **communicative** focus or context gives students opportunities to explore different methods, forms, and issues related to language, communication, and the mass media. How do I make sense of and communicate with the world? How do I support communication with differing audiences? How do I know if communication is effective?
- An **environmental and technological** focus or context gives students opportunities to explore the natural and constructed world including the land, the sky, animals, the sea, space, technologies, and environmental and technological issues. How do I describe, analyze, and shape the world around me? How does that natural and technological world affect and shape me?

Each English language arts unit of study can be related to and developed under one or more of these broader contexts. Each context can be explored at each grade. Each context provides opportunities for integration with topics of study in other subject areas.

Teachers in Grade 9 should plan a minimum of **five units** for the year, basing at least one unit on each of the five contexts. The chart on page 15 gives an overview of possible unit themes and topics for each context and each grade level.

In addition to considering the five contexts, Middle Level English language arts teachers need to think about the **types of units** to plan. Language arts units, designed around the themes and topics within each context, can ensure that the objectives for the language strands and conventions are learned in meaningful ways. Minimal guidelines are provided for each type of unit.

Type of Unit	Number of Units per Year
Multi-genre Thematic	3 (minimum)
Multi-genre Inquiry and/or Interdisciplinary	1 (minimum)
Author or Genre Study	1 (maximum)

A **multi-genre thematic** unit (e.g., All that I Am unit in Grade 9) is built around a theme or topic from one of the contexts and includes a range of prose fiction and non-fiction, poetry, plays, and other texts. This is the most common type of English How we envision literacy makes a difference. If we see it as meaning making and not meaning making plus inquiry, we fail to envision all that literacy might be. If we see literacy as language and not language plus other sign systems, we also fail to envision all that literacy might be. (Harste, 2000, p. 1) language arts unit because it allows teachers to vary activities within a broad theme or topic to suit the various ability levels of students while supporting their achievement of outcomes for their respective grade. A **minimum** of **three** multi-genre thematic units is recommended.

Through the inquiry or research process, students satisfy their natural curiosity and develop skills and strategies for lifelong learning. (Western Canadian Protocol for Collaboration in Basic Education, 1998, p. 33) A **multi-genre inquiry and/or interdisciplinary** unit (e.g., Our Shared Linguistic and Cultural Roots unit in Grade 9) is usually built around a theme or topic that is related to an important question(s) for inquiry and research. The emphasis in an inquiry unit is on "finding out" the answers to a question or questions that the students have about the theme or topic and then using the inquiry process to guide their activities in the unit. When the unit is interdisciplinary, it considers and addresses outcomes from English language arts and other area(s) of study. A **minimum** of **one** inquiry/interdisciplinary unit per year is recommended. Any multigenre thematic or author/genre study unit can become an inquiry unit.

An **author** or **genre study** unit focuses on the works of a specific author or illustrator or on a specific genre (e.g., the novel or narrative texts). Because of the limited texts used in an author or genre study, a **maximum** of **one** per year is recommended.

#### Planning Units of Study in an Effective English Language Arts Program

Units of Study	Essential Aspects
Units provide meaningful contexts and foci for students to explore the topics and texts that are important to young people everywhere. Units in English language arts allow students not only to learn how language works in meaningful situations but also to develop the disposition for learning for life, a sense of self and connection to others, and, as engaged citizens, a capacity to make a difference in the larger community.	Questions for deeper understanding that address the ideas and issues students need to think about throughout the unit (e.g., What is injustice? How are people treated fairly and unfairly? What are some of the injustices that need to be addressed in our community?).
	Strategies to explore and express their thoughts, ideas, feelings, and experiences as well as to inquire and to learn to use the English language and its conventions. Oral, written, and other texts explore the issues and provide opportunities to apply listening, speaking, reading, writing, viewing, and representing knowledge and skills.
	Individual as well as co-operative projects invite inquiry and bring closure and personal agency to their explorations (e.g., developing a campaign to make people aware of injustice).

Contexts (one unit from each of the following)	Grade 6	Grade 7	Grade 8	Grade 9
Personal and Philosophical Students are looking inward and focusing on self-image and self- esteem. They reflect on self and life, and on their beliefs and values and those of their society.	<b>Growing Up</b> or Into the Spotlight (Self and Relationships) or Your Choices	Participating and Giving Our Personal Best (Model Unit) or Finding the Courage or Exploring Thoughts, Feelings, and Ideas	<b>Becoming Myself</b> or In My Mirror or Telling One's Life Story	Exploring Loyalty, Love, and Relationships (Model Unit) (Semester II) or All that I Am – The Search for Self (Semester I)
Social, Cultural, and Historical Students look outward and examine their relationships with others, their community, and that of the world. They also consider the historical context.	Peace and Conflict (Model Unit) or Going the Distance or Looking for Answers or Canada's Links to the World	Voices Through the Ages – Reconstructing the Past or Building a Better World or Young People in History or Heroes Gallery	Adventure and Adventurers (Model Unit) or Is it Fair? – In Search of Justice or Building a Better World or Heroic Ways	Conflicts, Challenges, Issues, and Choices – Doing the Right Thing (Model Unit) (Semester I) or Taking Risks; Setting Limits or Equal Opportunity
<b>Imaginative and</b> <b>Literary</b> Students consider imaginary worlds and possibilities (e.g. What if?) as well as a range of genres and authors.	Tales – Heroes, Deeds, and Wonders or Suspense or Marvels Then and Now or Fantastic Fiction	Mysteries, Uncanny Incidents, and Unusual Happenings (Model Unit) or Imagined Worlds or Actions and Reactions	<b>Timeless Narratives</b> of the First Nations and Greek Peoples (Model Unit) or Other Skies or Mystery Maze	Indigenous and Norse Narratives (Model Unit) (Semester 1) or Looking Beyond - Imagining New Worlds and the Future or Laugh Lines or Endless Possibilities
<b>Communicative</b> Students consider the role of communication in their lives and the ideas and technologies that help people become effective communicators.	Messages or Scripts to Act Out or Off the Page or Biographies or Science Fiction	Lighten Up! – On the Funny Side or Thinking for Oneself or It's Showtime!	<b>Burning Questions</b> or Fast Forward or Popular Culture or Beneath the Ink or Buy It, You'll Like It	Our Shared Linguistic and Cultural Roots (Model Unit) (Semester II) or Listen to the Music or Side by Side or Image and Information
<b>Environmental and</b> <b>Technological</b> Students explore the elements of the natural and constructed world and the role of technology and related developments in their society.	Taking Flight (Model Unit) or Space, Stars, and Quasars or Systems for Living or Biodiversity or Electricity	<b>Doing Our Part for</b> <b>Planet Earth</b> or Think Outside the Box or Taking Action	An Eye on Our Natural and Technological Environment or Survival or Creating Turning Points	Surviving and Conquering (Semester II) or Building a Better Planet or In Touch or Final Frontier

#### Contexts and Suggested Themes and Topics for Middle Level English Language Arts Units

Inquiry is a philosophical stance rather than a set of strategies, activities, or a particular teaching method. As such, inquiry promotes intentional and thoughtful learning for teachers and children. (Mills & Donnelly, 2001, p. xviii)

# Encourages Inquiry, Questioning, and Efficacy

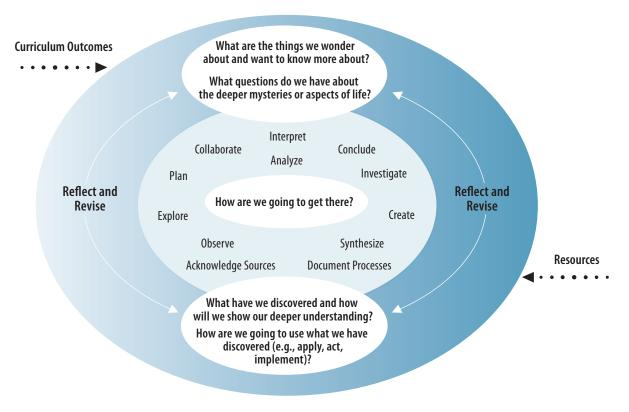
An effective English language arts program provides opportunities for inquiry, questioning, and efficacy.

**Inquiry learning** provides students with opportunities to build knowledge, abilities, and inquiring habits of mind that lead to deeper understanding of their world and human experience. The inquiry process focuses on the development of compelling questions, formulated by teachers and students, to motivate and guide inquiries into topics, problems, and issues related to curriculum content and outcomes.

Inquiry is more than a simple instructional strategy. It is a philosophical approach to teaching and learning, grounded in constructivist research and methods, which engages students in investigations that lead to disciplinary and transdisciplinary understanding. Inquiry builds on students' inherent sense of curiosity and wonder, drawing on their diverse backgrounds, interests, and experiences. The process provides opportunities for students to become active participants in a collaborative search for meaning and understanding. Students who are engaged in inquiry:

- construct deep knowledge and deep understanding rather than passively receiving information
- are directly involved and engaged in the discovery of new knowledge
- encounter alternative perspectives and differing ideas that transform prior knowledge and experience into deep understandings
- transfer new knowledge and skills to new circumstances
- take ownership and responsibility for their ongoing learning and mastery of curriculum content and skills.
   (Adapted from Kuhlthau & Todd, 2007)

Inquiry learning is not a step-by-step process, but rather a cyclical process, with various phases of the process being revisited and rethought as a result of students' discoveries, insights, and co-construction of new knowledge. The following graphic represents various phases of this cyclical inquiry process.



#### **Constructing Understanding Through Inquiry**

Inquiry prompts and motivates students to investigate topics within meaningful contexts. The inquiry process is not linear or lock-step, but is flexible and recursive. Experienced inquirers will move back and forth among various phases as new questions arise and as they become more comfortable with the process.

Well-formulated inquiry questions are broad in scope and rich in possibilities. Such questions encourage students to explore, observe, gather information, plan, analyze, interpret, synthesize, problem solve, apply critical and creative thinking, take risks, create, conclude, document, reflect on learning, and develop new questions for further inquiry.

Teachers and students can begin their inquiry at one or more curriculum entry points; however, the process may evolve into transdisciplinary integrated learning opportunities, as reflective of the holistic nature of our lives and interdependent global environment.

#### Effective Questions for Deeper Understanding

- Cause genuine and relevant inquiry into the key ideas and core content.
- Provide for thoughtful, lively discussion, sustained inquiry, and new understanding as well as more questions.
- Require students to consider alternatives, weigh evidence, support their ideas, and justify their answers.
- Stimulate vital, ongoing rethinking of ideas, assumptions, or prior lessons.
- Spark meaningful connections with prior learning, personal experiences, and ways of knowing.
- Naturally recur, creating opportunities for transfer to other situations and subjects.

(Adapted from Wiggins & McTighe, 2005, p. 110)

An important part of any inquiry process is student reflection on their learning and the documentation needed to assess the learning and make it visible to students. Student documentation of the inquiry process in English language arts may take the form of reflective journals, essays, notes, drafts, threedimensional models, works of art, photographs, and video footage.

**Questions** for deeper understanding are used to initiate and guide the inquiry and give students direction for developing deep understandings about a topic or issue under study. It is essential to develop questions that are evoked by student interests and have potential for rich and deep learning.

The process of constructing compelling questions can help students to grasp the important disciplinary or transdisciplinary ideas that are situated at the core of a particular curricular focus or context. These broad questions will lead to more specific questions that can provide a framework, purpose, and direction for the learning activities in a lesson, or series of lessons, and help students connect what they are learning to their experiences and life beyond school.

Effective questions in English language arts are the key to initiating and guiding students' investigations and critical thinking, problem solving, and reflection on their own learning. Questions such as the following are examples of questions that will move students' inquiry towards deeper understanding:

- How have people been discriminated against because of their colour, gender, sexual orientation, religion, or race? How have discrimination and racism been factors in Saskatchewan's history?
- How fair is it that some people receive less pay than others for equal work or do not share in the wealth of the world? How might we empower people to use the world's wealth appropriately?
- How have innocent people suffered so others can gain?
- What injustices would you like addressed in your society? How could changes best be made?
- What is the difference between fair and equal?
- · What are our responsibilities to others?

Effective questioning is essential for teaching and student learning and should be an integral part of planning in English language arts. Questioning should also be used to encourage students to reflect on the inquiry process and the documentation and assessment of their own learning. **Efficacy** encourages students to extend their learning beyond the classroom into the local, national, and international community. It invites students to consider how individuals or groups can shape the future in a positive way or address an issue, question, challenge, or problem that is important. Each unit at each grade level in English language arts offers opportunities to challenge students to consider what particular local, national, or global issues, questions, challenges, or problems are important and to consider what students might do to make their community or the world a better place.

Efficacy challenges students to address the important or compelling questions for deeper understanding posed in a unit. In any English language arts unit, teachers and students can plan and create a project for efficacy.

#### Efficacy Can Help Students

- Become complex thinkers by encouraging them to synthesize their learning and apply it to their community, country, and/ or international world.
- Become more aware of the interconnectedness of all things and the reciprocal relationships between themselves and their local and international community.
- Become more independent by using the language skills and strategies that students are learning in ELA beyond the classroom.
- Become more motivated by choosing individual or group projects related to each unit.
- Become contributors to their community and the world beyond that community.
- Become more collaborative and respectful as they work with others to address the questions, issues, and problems considered in the unit.
- <sup>o</sup> Become agents of change.
- Become socially responsible.

Unit (and Unit Type)	Context	Unit Overview and Questions for Deeper Understanding
Conflicts, Challenges, Issues, and Choices – Doing the Right Thing (multi-genre inquiry and interdisciplinary) [Model Unit] [Semester One]	Social, Cultural, and Historical	<ul> <li>Whether at home, in school, or in society, we all face conflicts, challenges, and issues. They force us to make choices if we are to do the right thing. Doing the right thing is always a challenge. Is it better to do the right thing and fail or do the wrong thing and succeed? By considering how others have dealt with similar conflicts, challenges, and issues, we can learn how to do the right thing.</li> <li><b>Possible Questions for Deeper Understanding:</b> <ul> <li>What is the right thing to do? How do we know?</li> <li>What are our rights, responsibilities, and freedoms?</li> <li>What causes conflict or makes something an issue?</li> <li>How do individuals and groups best deal with and resolve conflicts and address issues?</li> <li>What qualities help people deal with conflicts and issues successfully?</li> </ul> </li> </ul>
Indigenous and Norse Narratives (author/genre study) [Model Unit] [Semester One]	Imaginative and Literary Social, Cultural, and Historical	<ul> <li>All cultures have their stories. These stories contain those beliefs and values that are considered important by each culture. They reflect a people's worldview and allow us to gain insight into their cultural knowledge and heritage. Because Indigenous stories and traditions are an integral part of Canadian society, they provide important opportunities for us to deepen our understanding of who we are and to understand our linguistic and cultural roots.</li> <li><b>Possible Questions for Deeper Understanding:</b> <ul> <li>Why do people tell stories and tales?</li> <li>How do these stories help people understand their world?</li> <li>What lessons do we learn about people through these tales?</li> <li>How are these stories and tales alike and different?</li> <li>Why is it important for each generation to hear and to retell these tales?</li> </ul> </li> </ul>
All That I Am – the Search for Self (multi-genre thematic) [Semester One]	Personal and Philosophical	<ul> <li>Your identity is who you are. It has been built by you and shaped by your family, friends, and community. By exploring who you are and finding out more about your friends, classmates, and others as individuals you gain a stronger sense of self. In turn, by knowing yourself, you can also consider who you want to become and be open to the changes (and conflicts) that you will encounter as you journey through life.</li> <li><b>Possible Questions for Deeper Understanding:</b> <ul> <li>From where does our sense of identify come?</li> <li>What makes each person unique and interesting?</li> <li>How do people express their individuality?</li> <li>How do people change as they journey through life?</li> <li>How do we keep our self-identity yet, at the same time, become part of a community?</li> </ul> </li> </ul>

## Sample Year Plan with Questions for Grade 9 English Language Arts

Context	Unit Overview and Questions for Deeper Understanding
Personal and Philosophical Social, Cultural, and Historical	As we mature, we begin to reflect on ourselves and our relationships with others, including our friends and parents. We know what it is to be loyal to a friend and to have a family that supports us. We also know the challenges that our friends, family, and other relationships can give us. We know what it means to get into disagreements, to be betrayed by a friend, or to hold a grudge. This unit invites us to think more deeply about the relationships that affect our lives and the role that loyalty and love play in those relationships. Possible Questions for Deeper Understanding: • Why do people need each other? • What does it mean to be a loyal and true friend? • What does it mean to belong and be loyal to our family? • What does it mean to be in love?
Social, Cultural, and Historical Personal and Philosophical Environmental and Technological	Survivors never give up, no matter what difficulties they find themselves facing. The word "survival" literally means "to live" but also implies the triumph of the spirit and the body over formidable obstacles. As individuals and as groups, people face physical, emotional, and social difficulties that force them to survive and, indeed, conquer. They must draw on their inner resources and overcome the obstacles. In their attempt to survive, they often learn a great deal about themselves and others. Possible Questions for Deeper Understanding: • What does it take to survive on planet Earth and in our society? • What kinds of survival challenges have others faced? • What decisions do people have to make to survive? • How can we help one another survive? • Why is it important to do more than just survive?
Communicative	<ul> <li>Each language has its unique beauty, power, and history. English is no exception. It is one of the dominant languages in the world and a chief means of communication among people and nations. Understanding and being understood in English at home, in school, and in the work place are important for success. By studying how English works, its history, and its impact on others, we can better understand our linguistic identity and our heritage.</li> <li><b>Possible Questions for Deeper Understanding:</b> <ul> <li>When, where, and how was English first used and by whom?</li> <li>How does a linguist analyze and explain the English language?</li> <li>How do we learn a language such as English?</li> <li>How is English used by different people in different roles and occupations?</li> <li>How is language affected by gender, age, ethnic heritage group,</li> </ul> </li> </ul>
	Personal and Philosophical Social, Cultural, and Historical Social, Cultural, and Historical Personal and Philosophical Environmental and Technological

Good language and literacy skills lay the foundation for social, academic, economic, personal, and national success. (Jamieson & Tremblay, 2005, p.1)

## **Focuses on Language**

Language and language study are at the centre of the Middle Level English language arts program. The study of the English language arts (listening, speaking, reading, writing, viewing, and representing) and of the elements and conventions associated with each language cueing system (i.e., pragmatic, textual, syntactical, semantic/lexical/morphological, graphophonic, and other) enables students to understand and appreciate language and to use it in a variety of situations for communication, for learning, and for personal satisfaction.

An effective English language arts program that develops students' facility with language provides students with opportunities to:

- **learn to use language** in a variety of meaningful ways, considering and determining their audience, purpose, and situation
- **learn about language** as a necessary tool for thinking and communicating effectively, considering the resources and conventions of language
- **learn through language** by applying their knowledge of language in their listening, speaking, reading, writing, viewing, and representing experiences.

**Language study** is an integral part of an English language arts program. Students in each grade are expected to understand the concepts related to the language cues and conventions. As students listen, speak, read, write, view, and represent, they are expected to apply the concepts as they construct and communicate meaning in their English language arts program and in their daily communication.

Language Cue or Convention	When listening, reading, and viewing, student recognizes:	When speaking, writing, and representing, student considers:
<b>Pragmatic</b> Pragmatics is the study of how people choose what and how to communicate from the range of possibilities available in the language and how the receiver will be affected by these choices.	Who created this text? For whom? What is the purpose of this text? When was it created? Why was it created? Whose point of view is presented? What is the tone of this text? What is the creator's view of the world? What are the creator's beliefs or biases? Whose point of view is not presented?	About what am I speaking, writing, or representing? Who is my audience (to what person or group of people am I trying to communicate)? What is my purpose (what do I want to achieve)? What register and tone would be appropriate (what level of language should I use and what "voice" should I assume)?
<b>Textual</b> Ideas and information are organized in oral, written, and other formats. Textual cues and conventions include the form or structure and elements of a text.	What form/genre was used? How are the ideas organized (e.g., chronological)? What signal words are used? If non-fiction, what are the important ideas or events? If fiction, where and when does this take place? Who are the main characters? What is the problem? How is it resolved? What are the special features of this text?	What form should this take? Is this the right form to communicate my message? Is my text effectively and logically organized? Does each section/paragraph begin and end effectively? Does my text use a consistent point of view? Does my text use effective transitions and connections?
Syntactical Syntax is the predictable structure of a sentence and the ways words are combined to form phrases, clauses, and sentences. Syntax includes classes of words (e.g., verbs) and their functions (e.g., subject).	What is the key idea in this sentence (i.e., who or what/does or is/what/for or to whom)? What is the verb and how do the other words relate to it? How does the word order convey a particular meaning or emphasis? To what does each pronoun refer? How does the punctuation clarify the meaning of this sentence?	Are all sentences clear, complete, and with varied beginnings? Have I used a variety of sentence types (e.g., exclamations) and sentence structures (e.g., S-V, SVO, and S-LV-C)? Have I created sentences of varying length? Have I used co-ordination, subordination, and apposition to enhance my communication? Are there any sentence fragments or run- ons? Does each verb agree with its subject?
Semantic/Lexical/ Morphological The lexicon of a language includes all the words or vocabulary of that language that are used or understood by a particular person or group. Words can also be studied for their meaningful parts or morphemes.	What does this word mean? Have I seen this word before? Can I use context clues to figure out what it probably means? Can I use a familiar part (e.g., prefix, suffix, base word) to figure out what it means? Can I look this word up or ask someone what it means? Is this a creative or figurative use of this word?	Are my word choices vivid? Have frequently confused words been used correctly? Have I used qualifiers effectively and appropriately? Have I noted the denotative and connotative meaning of words and used them effectively? Are my pronoun references correct? Have I avoided double negatives?

## **English Language Arts 9**

Language Cue or Convention	When listening, reading, and viewing, student recognizes:	When speaking, writing, and representing, student considers:
<b>Phonemic/Graphophonic</b> Graphophonics is the study of the relationship between the symbols and sounds of a language and includes letter	How is this word pronounced?	How is this word spelled?
or sound relationships and patterns. Other Cues and Conventions Other cues and conventions	What additional information is conveyed through these other elements? What impact or effect do these elements have?	How could I clarify or enhance my communication using other elements such as graphics, colour, sound, movement, or props? How can I make
are also found in communication acts. These include such elements as graphics, layout, colour, sound, movement, font choices, and handwriting.		this more interesting? More effective? Are my accompanying visuals and other media appropriate? Did I use legible handwriting or appropriate fonts?

## **Teaches Critical and Powerful Learning Strategies**

An effective ELA program teaches students how to use critical and powerful learning strategies. In order to achieve the English language arts outcomes, students need to learn and use a range of language skills and strategies. Effective language arts teachers employ a range of instructional approaches to help students move from teacher-supported and guided lessons to independent learning that requires varied instructional methods and strategies to help students learn these language skills and strategies. Teachers model and discuss key procedural and metacognitive strategies for language learning and thinking. Students need to learn how to select and to use strategies before, during, and after listening, speaking, reading, writing, viewing, and representing.

If students are to be successful in English language arts, they need to learn and use thinking and learning skills and strategies on their own. In order to help students gain control over a repertoire of key skills and strategies, the skills and strategies need to be explicitly taught and practised using a model such as the following:

- Introduce and explain the purpose of the skill or strategy.
- Demonstrate and model its use.
- Provide guided practice for students to apply the skill or strategy with feedback.
- Allow students to apply the skill or strategy independently and in teams.
- Reflect regularly on the appropriate uses of the skills or strategies and their effectiveness.
- Assess the students' ability to transfer the repertoire of skills or strategies with less and less teacher prompting over time (Wiggins & McTighe, 2007, pp. 97-98).

## Important Cognitive Strategies for Comprehending and Responding (CR) Goal

Learning Phase: Strategies Learners can use (Before) as They Prepare to Comprehend and Respond to a Visual, Multimedia, Oral, or Print Text		
Strategy	Prompts	
Tap, Activate, and Build Prior Knowledge	I already know that This reminds me of This relates to	
Ask Questions	I want to know I wonder if I want to answer these questions	
Preview Text	<ul> <li>Title</li> <li>Illustrations/Diagrams</li> <li>Texual Cues and Features</li> <li>Summaries</li> <li>Table of Contents</li> <li>Headings and Subheadings</li> <li>Graphic Organizers</li> </ul>	
Anticipate Message and Author's/Presenter's Intent	I think that I will learn I think that the author/presenter will say The title of this text makes me think of This text will likely present The information about the speaker/writer/presenter suggests	
Predict what Text will be About	Because of the title, I think Because of the picture(s), I think Because of the text and features, I think I wonder if	
Set Purpose	I am listening, reading, viewing this to I want to know if I think that I will learn I want to answer these questions	

Learning Phase: Strategies Learners can use (During) as They Comprehend and Respond to a Visual, Multimedia, Oral, or Print Text		
Connect and Construct Meaning	This reminds me of I experienced this once when I can relate to this because	
Note Key Ideas and What Supports Them	The important ideas in what I hear, read, or view are Here's why (supporting ideas) I think the author/presenter is really trying to make us think	
Construct Mental Images	I can picture In my mind I see, hear, smell, taste, feel If this were a movie This reminds me of	
Make, Confirm, and Adjust Predictions	I think I suppose If, then	
Make, Confirm, Adjust Inferences, and Draw Conclusions	Based on the clues in this text, I think the author/character felt/thought I see why My thinking changed when I heard, saw, read	
Ask Questions and Self-monitor Comprehension	Does this make sense? I need to listen again, re-read, or re-view this part because I know that I am on the right track because	
Use Cueing Systems to Construct	Meaning:	
Pragmatic Cues (audience, purpose, situation)	The purpose of this text is to This text represents point of view The author's/presenter's view of the world is	
Textual Cues (genre and form)	The author/presenter chose to use genre/form The author/presenter organized the ideas in a list, sequence, compare/ contrast, cause/effect, problem/solution, concept/definition, goal/action/ outcome format The author/presenter probably chose this genre/form because	
Syntactical (sentence) Cues	The key idea of this sentence is The author/presenter used this word order to convey this particular meaning or emphasis of This pronoun refers to	
Semantic/Lexical (word) Cues	An important or key word in this passage is Because of its context clues, probably means Because of its prefix, suffix, root, probably means	
Graphophonic (sound-symbol) Cues	is pronounced is spelled	
Other Cues	The author/presenter used these features (e.g., graphs, charts) to help us understand this text	
Adjust Rate and/or Strategy	I need to skim this part to learn I need to scan this part to find I need to read this part carefully to learn	

The "during" phase of listening, reading, and viewing cannot be treated as simply "assign and evaluate". Students should not be told simply to listen, read, or view and asked questions in the after phases to determine if they have comprehended a text. Most students need the strategies in the "during" phase to be explicitly modelled and taught.

Recall, Paraphrase, Summarize,	So the point is
and Synthesize	This text was about
	The main idea is
	I learned A conclusion that I am drawing is
	The overall message was
	I need to listen again, re-read, re-view the part where
Reflect and Interpret (Identify new knowledge or insight)	A question that I have is
	This is important and relevant because
	l wonder if What I learned was
	I want to know more about
Fuchante	
Evaluate	l like/do not like because This could be more effective if
	I would add or delete
	The most important message is
	The teaching in this is
	This is accurate/realistic/artistic because
	This was successful because
Analyze Craft and Technique	A "golden" line for me is
	This word/phrase/sentence/part stands out for me because
	I like how the presenter/author uses to show
	The thing that I could relate to the most was
Respond Personally (giving support from text)	My first reaction was
	l thought l felt
	l enjoyed
	This reminds me of
	A similar story to this is
Listen, Read, View Again, and	I could deepen my understanding and pleasure by listening again, re-
Speak, Write, and Represent	reading, reviewing
to Deepen Understanding and Pleasure	I could share my thoughts and insights with others by:
	<ul> <li>Speaking (e.g., discussing, giving a dramatic reading, role playing)</li> <li>Writing (e.g., a script a parentine a page)</li> </ul>
	<ul> <li>Writing (e.g., a script, a narrative, a poem)</li> <li>Representing (e.g., creating a tableau, a graphic organizer, a</li> </ul>
	• Representing (e.g., creating a tableau, a graphic organizer, a storyboard).

#### Additional Strategies for Comprehending and Responding

- Think Alouds (Davey, 1983)
- View, Pause, Predict, and Think Aloud
- Collaborative Viewing Guide (Wood, 1994)
- Directed Viewing-Thinking Activity (DVTA)
- Picture Walk (Richards & Anderson, 2003)
- Viewing Guides

#### Listening:

- TQLR (Tune In, Questions, Listen, and Review) (SRA, 2000)
- ACTION (Attention, Concentrate, Think, Interpret, Organize, and Note) (Sebranek & Kemper, 1995)
- Listen-Think-Pair-Share (McTighe & Lyman, 1992)
- Listen-Draw-Pair-Share (McConnell, 1992)
- DLTA (Directed Listening-Thinking Activity) (Stauffer, 1975)
- LAPS (Listen, Ask, Picture, and Summarize) Strategy (Matchullis & Mueller, 1996)
- Listening Guides

#### **Reading:**

- Anticipation/Reaction Guide (Herber, 1978; Readance, Bean, & Baldwin, 1989)
- KWL, K-W-L Plus (Carr & Ogle, 1987)
- Preview/Connect/Predict (Robb, 2006)
- List/Group/Categorize (Robb, 2006)
- SMART (Self-monitoring Approach to Reading and Thinking) (Vaughan & Estes, 1986)
- Read SMART (Buehl, 2001)
- B-D-A (Before, During, and After) Strategy (Laverick, 2002)
- Directed Reading-Thinking Activity (DRTA) (Stauffer, 1975)
- Reciprocal Reading (Palincsar & Brown, 1986)
- ReQuest (Manzo, 1969; Vacca & Vacca, 1999)
- Easy as 1, 2, 3 (Moore in Olson, 2003)
- Qta (Question the Author) (Beck, McKeown, Hamilton, & Kucan, 1997)
- QARs (Question Answer Relationship) (Raphael, 1986)
- GIST (Generating Interactions between Schemata and Texts
- (Cunningham, 1982)Mapping It Out (Hoyt, 2000)
- Double Journal Entries
- Justifying My Opinions (Hoyt, 2000)
- Open-mind Portraits (Tompkins, 2004)
- Coding the Text (Harvey & Goudvis, 2000)
- Think Alouds (Davey, 1983)
- REAP (Read, Encode, Annotate, and Ponder) (Eanet & Manzo, 1976)
- Reading Guides
- SQ3R (Survey, Question, Read, Recite, and Review) (Robinson, 1961)
- SEARCH (Scan, Examine, Act, Review, Connect, and Hunt)
- Discussion Circles
- Grand Conversations (Eeds & Wells, 1989)
- Literature Circles (Daniels, 1994)
- Reader's Workshop

Strategy	Prompts
Consider Prompts (e.g., RAFTS variables) or Find a Topic and Activate Prior Knowledge	About what am I speaking, writing, or representing? What do I know about this topic? What message do I want to communicate? What questions need to be answered? What is my role or point of view? What do proficient speakers, writers, or representers do to create quality texts?
Consider Purpose and Audience	For whom am I speaking, writing, or representing? What do I know about my audience (e.g., age, interests, needs, gender background)? Why am I speaking, writing, or representing? What is my purpose (e.g., convince, persuade, defend)? What am I trying to do in this communication? Should I use a formal or informal stance?
Consider and Generate Specific Ideas and Information that Might be Included	What do I know and need to know about the topic? What types of information (e.g., data, anecdotes, visuals) will appeal to my selective audience and serve my purpose? What are the specific ideas that I need to include? What points need to be made? Where will I find missing or additional information?
Consider and Choose/Adapt a Possible Form	What form will appeal to my selected audience and best serve my purpose? What form will engage my audience? What shape will that form take? How could the ideas and information be organized?
Collect and Focus Ideas and Information	What do I need to find out? Where can I find reference materials? With whom do I talk? Is my topic sufficiently focused? What is the key message? Where is the best information found for this message?
Plan and Organize Ideas for Drafting (mapping and authoring)	What plan do I have? How will I begin? How will I make this interesting? How will I end? How will I arrange my ideas to make sense?
Consider Qualities of Effective Communication and the Language to Use	What are the key ideas for this message? What is the best way to organize this message? What is the best and most appropriate language to use? What register and tone is appropriate? What is the best way to present this message?

## Important Cognitive Strategies for Composing and Creating (CC) Goal

Learning Phase: Strategies Learners can use (During) as They Compose and Create a Visual, Multimedia, Oral, or Print Text		
Create Draft(s) and Experiment with Possible Product(s)	What ways can I start? What do I need to add, expand, modify, change, condense, delete, or rearrange in my next draft? Is this the best approach for the chosen topic?	
Use Language and its Conventions to Construct Message:		
Pragmatic Cues (audience, purpose, situation)	For whom am I communicating this and for what purpose? What register and tone is appropriate?	
Textual Cues (genre and form)	What form should this take? How should I arrange my ideas and sequence and connect them? Are all new paragraphs clearly identified?	
Syntactical (sentence) Cues	Are my sentences clear? Complete? Interesting? Varied? Correct?	
Semantic/Lexical (word) Cues	Did I choose the right words? Did I use the words correctly?	
Graphophonic (sound-symbol) Cues	Did I spell each word correctly? Did I use punctuation to clarify meaning?	
Other Cues	How can I make this more interesting? More effective? More vivid? Are my accompanying visuals or multimedia choices appropriate? Did I use legible handwriting or appropriate fonts, formatting, or props?	
Confer with Others	How do my peers and others respond to my drafts? What suggestions for improvement do others have? What do I need to add or change to create a quality text? Do others have suggested ideas and sources of information that I can include?	
Reflect, Clarify, Self-monitor, Self-correct, and Use a Variety of "Fix-up" Strategies	Does this mean what I want it to mean? How clear is the meaning? What are my strengths and what areas need improvement in this piece? What should I now add, change, delete, or rearrange?	
Experiment with Communication Features and Techniques	How well do the communication variables (e.g., content, organization, purpose, audience, context) work together? How can I use different features to communicate my ideas more clearly and more effectively?	

Learning Phase: Strategies Learners can use (After) After They Compose and Create a Visual, Multimedia, Oral, or Print Text		
Revise for Content and Meaning (adding, deleting, substituting, and rethinking)	Have I included everything I want to say? Do I need to add any other information? Are there enough details? Do I need to take anything out? Is the writing interesting? Does the writing achieve the purpose? Are there unrelated ideas that distract the listener, reader, or viewer?	
Revise for Organization (reordering)	Do I have an introduction? Is my main idea clearly developed and supported? Is my order clear? Are the ideas and details arranged in an effective order? Are the connections between ideas and sentences clear? Do I have a good ending?	
Revise for Sentence Structure and Flow	Are my sentences clear and complete? Do my sentences read smoothly? Is the sentence structure varied? Do the subjects and verbs agree?	
Revise for Word Choice, Spelling, and Usage	Does my language fit the audience and purpose? Have I used the best words? Have I used any words too many times? Have I left out any words? Are my words spelled correctly?	
Proofread for Mechanics and Appearance (Punctuation and Capitalization)	Did I proofread for capitalization and punctuation? Is it audible? Is my polished draft legible? Is the layout clear?	
Confer with Peers, Teacher, or Others	What is the part that I like best? Does it say what I wanted it to say? Does it have a clear form? Does it make sense? Is it interesting? Does it give the intended reaction? Is it clear and easy to understand? Is it appropriate for my purpose and audience? How can it be improved? What could I do next?	
Polish, Practise, and Decide how the Work will be Shared and/or Published	What does quality speaking, writing, and other forms of representing look and sound like? Is my presentation ready? In what context (situation) will my listeners, readers, or viewers engage with my text? How will this context affect its presentation?	
Share Final Product, Reflect and Consider Feedback, and Celebrate Learning	What is the listeners', readers', or viewers' response? What worked well? What would I try next time? What lessons have I learned from this experience? How do I find opportunities to celebrate my achievements?	

### Additional Strategies for Composing and Creating

Representing:
Discuss/Brainstorm/Web
<ul> <li>Asking the 5Ws + H</li> </ul>
Representing Task Sheet
Talking Drawings (Wood, 1994)
<ul> <li>Sketch to Stretch (Harste, Short, &amp; Burke, 1988)</li> </ul>
<ul> <li>Read/View/Listen, Talk, Act, Draw, Write (Cox, 1999)</li> </ul>
• Read/ view/Listen, Taik, Act, Draw, White (COX, 1999)
Speaking:
Talking Circle
<ul> <li>Think, Pair, Share/Square (McTighe &amp; Lyman, 1992)</li> </ul>
<ul> <li>Instructional Conversations (Goldenberg, 1993)</li> </ul>
<ul> <li>TAPS (Total Group, Alone, Partner, and Small Group) (Gregory &amp;</li> </ul>
Chapman, 2002)
Grouptalk (Whipple, 1975; Moffett & Wagner, 1992)
Writing:
Discuss/Brainstorm/Web
Think-Pair-Share-Write (Robb, 2006)
• Asking the 5Ws and H (who, what, where, when, why, and how)
Writing Frames
RAFTS (Adler & Vendeventer, 1989)
Fast Writes (Robb, 2006)
<ul> <li>Authors' Circle (Graves &amp; Hansen, 1983)</li> </ul>
<ul> <li>Passes (Perrin, 1992)</li> </ul>
Guided, Layered Revision (Forney, 1999)     Writing Workshop (College 1004)
Writing Workshop (Calkins, 1994)

Refer to the Ministry of Education website for additional strategies learners can use for Composing and Creating. In addition, the website also includes important cognitive strategies for Comprehending and Responding.

### **Includes a Range of Texts**

In order for students to achieve the outcomes stated in this curriculum, students need to have access to a wide range of high quality learning resources in oral, visual, multimedia, print, and electronic formats. The bibliography that supports this curriculum identifies core and additional learning resources (including electronic) to support the English language arts program and student achievement of the learning outcomes designated for this grade level. An effective English language arts program:

- provides learning resources that help students achieve the curriculum outcomes
- balances a variety of formats including print, non-print, human, electronic, and virtual resources
- offers resources that are current, relevant, credible, and representative of many viewpoints including resources that reflect the perspectives, cultures, and ways of knowing of Saskatchewan's First Nations and Métis peoples
- presents the cultural, literary, and artistic heritages of societies, past and present
- responds to students' interests and supports independent reading and inquiry
- fosters opportunities for inquiry learning.

### **Outcomes and Indicators**

# Focus: Communicating Ideas and Experiences with Clarity, Correctness, and Effect (Emphasis)

Note: a=first semester; b=second semester

### By the end of Grade 9, students will:

Comprehend and Respond (CR). Students will extend their abilities to view, listen to, read, comprehend, and respond to a range of contemporary and traditional grade-level texts from First Nations, Métis, and other cultures in a variety of forms (oral, print, and other texts) for a variety of purposes including for learning, interest, and enjoyment.

#### Outcomes

#### Indicators

CR9.1a View, listen to, read, comprehend, and respond to a variety of texts that address identity (e.g., The Search for Self), social responsibility (e.g., Our Shared Narratives), and efficacy (e.g., Doing the Right Thing).

CR9.1b View, listen to, read, comprehend, and respond to a variety of texts that address identity (e.g., Exploring Loyalty, Love, and Relationships), social responsibility (e.g., Equal Opportunity), and efficacy (e.g., Surviving and Conquering).

- a. View, listen to, read, and respond to a variety of visual, oral, print and multimedia (including digital) texts that address the grade-level themes and issues related to identity, social responsibility, and efficacy including those that reflect diverse personal identities, worldviews, and backgrounds (e.g., appearance, culture, socio-economic status, ability, age, gender, sexual orientation, language, career pathway).
- b. View, listen to, and read a variety of texts related to the theme or topic of study and show comprehension and demonstrate response by:

**understanding the ideas:** Effectively summarize and explain the ideas in texts; cite details that support the main ideas; make logical inferences; interpret obvious themes or author's message logically.

understanding, using, and evaluating the text structures and (language) features to construct meaning: Evaluate key text features (e.g., headings, diagrams, paragraphs, plot); evaluate organization and structural cues (e.g., problem/solution, compare/contrast, cause/effect, order of importance, time order) within texts; evaluate techniques in texts (e.g., symbolism, personification, irony, hyperbole, parallelism, colour, repetition); make thoughtful and critical response to craft in a variety of texts; identify how texts were constructed, shaped, and produced.

**responding to and Interpreting texts:** Offer reactions and opinions about texts; make, explain, and justify reactions and personal connections to texts; make explicit and deliberate connections with previous knowledge and experiences; give opinions and make judgements supported by reasons,

# CR9.1a and CR9.1b (continued)

explanations, and evidence; make judgements and draw conclusions about ideas on the basis of evidence; make logical interpretations of the author's message; make and support inferences about characters' feelings, motivations, and point of view; organize response and interpretation around several clear ideas or premises.

- c. View, listen to, read, and respond to a variety of engaging, age-appropriate texts related to the theme or topic of study that support the development of critical and creative thinking and analysis skills and enrich classroom discussion.
- d. Paraphrase text's content, purpose, and point of view.
- e. Describe and give examples to explain personal criteria for assessing and responding to what is viewed, heard, and read.
- f. Identify and explain connections between what is viewed, heard, and read and personal ideas and beliefs.
- g. Use information viewed, heard, or read to develop inquiry or research questions, to create original texts, and to give personal and critical responses.
- h. Identify and investigate how different cultures and socioeconomic groups are portrayed in oral, print, visual, and multimedia texts.
- i. Show understanding that the creator's, presenter's, author's experience, background, and culture influence the treatment of theme.
- j. Analyze a text, showing how it reflects the heritage, traditions, attitudes, privileges, and beliefs of the presenter/ author.
- k. Question and reflect on personal responses and interpretations.
- I. Determine creator's, speaker's, writers' purpose, attitude, and perspective.
- m.Recognize persuasive techniques and credibility in visual, oral, written, and multimedia texts.
- n. Identify and analyze recurring themes across texts.
- o. Relate ideas and information in text to universal themes.
- p. Compare the themes, purposes, and appeal of different texts.
- q. Compare and analyze the various works of writers and determine how similar ideas, people, experiences, traditions, and perspectives are presented.

# English Language Arts 9

CR9.1a and CR9.1b (continued)	<ul> <li>Cite specific information and support inferences made in texts viewed, heard, or read.</li> </ul>		
	s. Investigate points of view and how they affect a text.		
	t. Differentiate between fact/opinion and bias and propaganda in texts.		
	u. Organize details and information from texts viewed, heard, or read.		
	v. Interpret and report on information from texts viewed, heard, or read.		
Outcomes	Indicators		
CR9.2a and CR9.2b Select and use appropriate strategies	<ul> <li>a. Use before, during, and after strategies appropriate to text and purpose.</li> </ul>		
to construct meaning before (e.g., formulating focus questions), during (e.g.,	<ul> <li>Analyze and evaluate the strategies used before, during, and after viewing, listening, and reading including:</li> </ul>		
adjusting rate to the specific	Before:		
purpose and difficulty of the text), and after (e.g., analyzing and evaluating) viewing, listening, and reading.	<ul> <li>tap, activate, and build prior knowledge (e.g., brainstorm and reflect on what needs to be known and explore how well it is already known)</li> <li>ask questions (e.g., formulate focus questions and search for answers in the text while viewing, listening, and reading; create an expectation outline to guide questions about text)</li> <li>preview text (e.g., reflect upon possible themes after being introduced to an upcoming text; preview and skim for text structure)</li> <li>anticipate message and author's/presenter's intent (e.g., discuss subject, raise questions about it, and seek possible solutions prior to viewing, listening, or reading; use an anticipation guide)</li> <li>predict what text will be about (e.g., make predictions before viewing, listening, or reading using evidence from the text to support thinking; consider previous study and experience to consider what might be found in text)</li> <li>set purpose (e.g., set a purpose that focuses on improving understanding of what text presents – intent, ideas, form, technique, tone).</li> </ul>		
	During:		
	<ul> <li>connect and construct meaning (e.g., keep an open mind and consider how text relates to self to other texts, and to</li> </ul>		

- and consider how text relates to self, to other texts, and to the world giving specific examples)
  note key ideas and what supports them (e.g., determine
  - what the text presents literally and what the text might mean by what is said)

CR9.2a and CR9.2b (continued)

- construct mental images (e.g., imagine what the text might intend by considering the words that help one to see, hear, smell, taste, or feel experiences and situations)
- make, confirm, and adjust predictions (e.g., predict, clarify, and confirm predictions)
- make, confirm, and adjust inferences and draw conclusions (e.g., draw conclusions based on evidence in text)
- ask questions (e.g., ask and answer questions about the intent of the text and its effectiveness)
- use cueing systems to construct meaning and self-monitor comprehension (e.g., make notes in own words and organize them using headings)
- adjust rate and/or strategy (e.g., skim, scan, and read carefully) in keeping with purpose and difficulty of text.

### After:

- recall, paraphrase, summarize, and synthesize (e.g., provide evidence of understanding the complex ideas and plots in a text)
- reflect and interpret (e.g., consider what has been learned through the text)
- analyze and evaluate (e.g., analyze and explain the purpose, message, values, artistry, or perspective presented in the text)
- evaluate craft and techniques (e.g., analyze and discuss the artistry of the text)
- respond personally (giving support from text) (e.g., compare own values with those presented in text)
- listen, read, or view again and speak, write, and represent to deepen understanding and pleasure (e.g., review text for insights into cultures and time periods).

### Outcomes

CR9.3a and CR9.3b Use pragmatic (e.g., language suitable for intended audience), textual (e.g., author's thesis or argument, how author organized text to achieve unity, coherence, and effect), syntactic (e.g., parallel structures), semantic/ lexical/morphological (e.g., connotation and denotation), graphophonic (e.g., common spellings and variants for effect or dialect), and other cues (e.g., fonts, colour) to construct and to confirm meaning.

### Indicators

- a. Recognize and comprehend the particular purpose, intended audience, register (pragmatic cues), textual structures and patterns (textual cues), sentence patterns (syntactical), word patterns and meanings (lexical/semantic/morphological), sound patterns (graphophonic cues), and other cues in visual, oral, print, and multimedia (including digital) texts.
- b. Use language cues and conventions to construct, monitor, and confirm meaning including:

**Pragmatic:** Recognize and understand *how language of text was chosen to suit intended audiences and purposes;* recognize and explain function and purpose of texts including informing, persuading, narrating, describing; recognize use and register of language (e.g., formal, informal, colloquialism, jargon, slang, clichés); detect use of emotional appeal or persuasive language (e.g., testimonials, emotional appeals,

Note: Italicized text refers to those indicators that are emphasized at this grade level.

### CR9.3a and CR9.3b (continued)

bandwagon effects); recognize variations in language, accent, and dialect in community, country, and texts; discern author's/presenter's overall intent.

**Textual:** Recognize and explain how structures and features of texts can work to shape understanding including form/ genre, artistic devices (e.g., personification, figurative language including similes and metaphors, exaggeration, symbolism), elements (e.g., point of view, conflict, theme, supporting arguments) and text features (e.g., credits, headings, diagrams, columns, sidebar, pull-quotes); understand range of standard forms for texts including paragraphs and multi-paragraph compositions; recognize point of view employed (including third person) for a particular purpose; recognize organizational patterns within texts (e.g., chronological, enumerative, procedural, problem/ solution, cause/effect, comparison/contrast); *recognize how language and techniques create a dominant impression, mood, tone, and style.* 

**Syntactical:** Recognize and comprehend sentences that are complete, and interesting; recognize and comprehend sentence structures including compound and complex sentences used for variety, interest, and effect; recognize how effective co-ordination, subordination, and apposition of ideas make sentences clear and varied; recognize *parallel structure or balanced sentences*; recognize active (versus) passive verbs; recognize effective capitalization and punctuation including periods, commas, semicolons, quotation marks, colons, dashes, and hyphens.

Semantic/Lexical/Morphological: Recognize and comprehend words that are appropriate for audience, purpose, and context and capture a particular aspect of intended meaning; recognize and interpret the *denotative and connotative meaning of words;* use context, prefixes, suffixes, root words, sounds, and reference tools including dictionaries, thesauri, and handbooks to determine meaning of words; use the knowledge of Indigenous, Norse, Greek, Roman, and other narratives to understand the origin and meaning of words.

**Graphophonic:** Use knowledge of a range of spelling patterns, including sound-symbol relationships and rules, to help identify, comprehend, and analyze words; recognize *common spellings and variants used for effect or dialect*.

**Other Cues:** Recognize and comprehend non-verbal cues (including gestures, physical movements, facial expressions, eye contact, and body language), sound effects, visuals, and multimedia aids used to enhance presentation; recognize how graphics, *sound, fonts, colours, and technology* can be used to enhance representations.

CR9.4a View and demonstrate comprehension and evaluation of visual and multimedia texts including illustrations, maps, charts, graphs, pamphlets, photography, art works, video clips, and dramatizations to glean ideas suitable for identified audience and purpose.

CR9.4b View and demonstrate comprehension of visual and multimedia texts to synthesize and summarize ideas from multiple visual and multimedia sources.

#### Indicators

- a. Demonstrate effective, active viewing behaviours including considering what one knows and needs to know about the topic, viewing with a clearly defined purpose in mind, identifying different explicit and implicit messages in text, identifying and evaluating how elements (e.g., use of space, size, placement, camera angles, body movements) and other techniques were used to influence the audience and communicate the message, and identifying bias, stereotyping, emotional persuasion, and propaganda.
- b. Use visual and multimedia texts as sources of information as well as entertainment.
- c. Recognize that images, symbols, and other effects play a role in shaping understanding and interpretation of visual and multimedia texts.
- d. Evaluate common techniques used in visual and multimedia texts.
- e. Recognize the elements and principles of design in any visual or multimedia (including digital) text.
- f. Analyze and evaluate what is viewed (including elements, techniques, and overall effect), and identify how the text was constructed, shaped, and produced.

### Outcomes

### Indicators

CR9.5a Listen purposefully to understand, analyze, and evaluate oral information and ideas from a range of texts including conversations, discussions, interviews, and speeches.

CR9.5b Listen purposefully to understand, analyze, and evaluate oral information and ideas from a range of texts including directions and speeches, recognizing train of thought, main points, and presentation techniques.

- a. Demonstrate effective, active listening behaviours including listening with clearly identified purpose in mind; adapting listening and focus to purpose and situation; keeping an open mind and considering ideas that differ from own; making notes to assist recall and inquiry; recognizing overall organization, transition cues, and key ideas and issues; interacting appropriately for clarification; recalling and summarizing main ideas and conclusions.
- b. Examine others' ideas in discussion to extend own understanding.
- c. Demonstrate an understanding of the main ideas, events, issues, or themes in a variety of oral, literary, and informational texts.
- d. Participate constructively in individual conversations, and small group and whole class discussion and debate.
- e. Recognize the effects of significant verbal and non-verbal language in effective communication.
- f. Analyze and evaluate what was heard and the techniques that were used.

## **English Language Arts 9**

### CR9.5a and CR9.5b (continued)

- g. Analyze the speaker's viewpoint and argument for validity and supporting evidence.
- h. Enhance understanding by discussing interpretations with others.
- i. Ask probing questions to elicit information including evidence to support presenter's claims and conclusions.
- j. Recognize biases, stereotyping, and propaganda in a presentation.
- k. Evaluate the overall effectiveness of an oral or multimedia presentation.

### Outcomes

CR9.6a and CR9.6b Read and demonstrate comprehension and interpretation of gradelevel appropriate texts including traditional and contemporary prose fiction, poetry, and plays from First Nations, Métis, and other cultures to develop an insightful interpretation and response.

CR9.7a and CR9.7b Read independently and demonstrate comprehension of a variety of information texts including expository essays, historical accounts, news articles, and scientific writing.

CR9.8a and CR9.8b Read Grade 9 appropriate texts to increase fluency and expression (150+wcpm orally; 215-260 silently).

### Indicators

- a. Demonstrate the behaviours of an effective, active reader including preparing to read by previewing, asking questions, setting purpose, considering what is known and what needs to be known, adjusting rate to specific purpose, making connections, and making inferences based on text and prior knowledge, re-reading, summarizing, and paraphrasing.
- b. Locate and analyze the elements of setting, characterization, and plot to construct understanding of how characters influence the progression and resolution of the plot.
- c. Analyze the author's form, technique, and use of language.
- d. Identify, analyze, and apply knowledge of the purpose, structure, and elements of non-fiction.
- e. Analyze and evaluate the ideas presented in texts.
- f. Compare values expressed in texts through author and through characters to own values.
- g. Draw and support conclusions and opinions about author's message, values, point of view, and craft.
- h. Recognize how text contributed to own understanding of self, roles in society, and relationships with others.
- i. Respond critically to text ideas and author's craft by using textual evidence to support interpretations.
- j. Identify and analyze techniques and elements such as figurative language and rhetorical and stylistic features of texts.
- k. Consider more complex and alternative interpretations.
- I. Select, independently, texts which address learning needs and interests.
- m. Read independently for self-initiated and assigned purposes.

Compose and Create (CC). Students will extend their abilities to speak, write, and use other forms of representation to explore and present thoughts, feelings, and experiences in a variety of forms for a variety of purposes and audiences.

#### Outcomes

#### Indicators

CC9.1a Create various visual, multimedia, oral, and written texts that explore identity (e.g., The Search for Self), social responsibility (e.g., Our Shared Narratives), and efficacy (e.g., Doing the Right Thing).

CC9.1b Create various visual, multimedia, oral, and written texts that explore identity (e.g., Exploring Loyalty, Love, and Relationships), social responsibility (e.g., Equal Opportunity), and efficacy (e.g., Surviving and Conquering).

- a. Create and deliver a variety of personal, literary, and informational communications, including poems, stories, personal essays, and oral, visual, written, and multimedia presentations (e.g., written explanations, summaries, arguments, letters, biographies) that address identity, social responsibility, and efficacy.
- b. Create and present speeches, writing, and other representations that feature the following qualities:

**Message Content or Ideas (Meaning):** Focuses on main ideas and information for audience and purpose; provides relevant details, examples, and explanations; is accurate, complete, and uses own words; shows some individuality or originality in literary texts; contains ideas and images that create an impact.

**Organization and Coherence (Form):** Introduces the topic and purpose; provide context; sticks to the topic; easy to follow with related ideas grouped together (sequence is logical); uses a variety of connecting words; creates a logical ending; includes appropriate, and required text features (e.g., titles, headings, diagrams, illustrations) is correctly constructed; uses paragraphs that have main ideas and supporting details.

Language Conventions (Style and Language Choices): Uses clear purpose and language; shows a good sense of audience; contains description and variety in diction; contains a variety of sentence lengths and varied sentence beginnings; demonstrates the use of several different conjunctions; formulates simple, compound, and complex sentences (avoiding run-ons and fragments); applies the conventions of oral and written language, including correct spelling, correct punctuation (including use of colon, dash, and hyphen), syntactically complete and correct sentences (avoiding runons and fragments), uses legible cursive handwriting and clear representations which are visually accurate, legible, and neatly presented.

- c. Create original texts to communicate and demonstrate understanding of forms and techniques.
- d. Use speaking, writing, and other forms of representing to respond to experiences and to texts.

CC9.2a and CC9.2b Create and present an individual researched inquiry project related to a topic, theme, or issue studied in English language arts.

### Indicators

Use inquiry to explore understanding of a particular topic, question, or issue related to the themes being studied:

- a. Use clear inquiry questions and suitable research methods (e.g., library, electronic media, personal interview) to elicit and present evidence from primary and secondary sources.
- b. Determine depth and breadth of personal knowledge of a topic to identify possible areas of inquiry or research.
- c. Prepare and use a plan to access, gather, and evaluate ideas and information from a variety of human, print, and electronic sources.
- d. Evaluate information sources for possible bias using criteria designed for a particular inquiry or research plan.
- e. Use e-mail, threaded discussion, and file sharing to exchange ideas and findings.
- f. Select appropriate resources related to a research project.
- g. Use note making to reconstruct knowledge and select strategies appropriate to task.
- h. Solve problems requiring the sorting, organizing, classifying, and extending of data using information technology tools.
- i. Integrate relevant information regarding issue and problems from group discussions and interviews.
- j. Include citations, quotations, and works cited in inquiry presentations
- k. Evaluate authority, validity, and reliability of content.
- I. Document sources of information using standard format (using software to manage and insert references).
- m.Design a website to communicate and share information with an audience.
- n. Evaluate own research process.
- o. Use the language of inquiry (e.g. "I wonder if...", "What inquiry question(s) would focus my task?", "What materials and equipment could I use?", "Can I formulate alternative answers, solutions, conclusions, or decisions related to my inquiry questions?").

CC9.3.a and CC9.3b Select and use appropriate strategies to communicate meaning before (e.g., considering and valuing own observations, experiences, ideas, and opinions as sources for ideas), during (e.g., shaping and reshaping drafts with audience and purpose in mind), and after (e.g., ensuring that all parts support the main idea or thesis) speaking, writing, and other representing activities.

### Indicators

- a. Demonstrate an understanding of the creating process by planning, creating drafts, revising, and creating a final version.
- b. Progress through stages/phases of the creating process (i.e., before [pre-], during [drafting], and after [revising] presenting) as needed.
- c. Analyze, evaluate, and apply the strategies used before, during, and after speaking, writing, and other forms of representing including:

### **Before:**

- consider prompt or find a topic and activate prior knowledge (e.g., consider the key components of communication including purpose, role, audience, format, and topic; consider timelines and deadlines)
- consider purpose and audience (e.g., consider if the communication is to entertain, explain, surprise, persuade, describe, or narrate; consider how to engage intended audience and what response is wanted from them)
- consider and generate specific ideas and information that might be included (e.g., consider and value own observations, experiences, ideas, and opinions as sources for ideas; use free writing, clustering, or another selecting activity to explore and find a focus)
- consider and choose/adapt a possible form (e.g., consider the frame or form that could be used to best present ideas and that would be appropriate to audience and purpose)
- collect and focus ideas and information (e.g., consider how much is already known about the subject, what additional information is available, and where it may be found)
- plan and organize ideas for drafting (mapping and authoring) (e.g., state focus for communication in sentence and then map or outline a plan that might develop that focus)
- consider qualities of effective communication and the language to use (e.g., consider what to emphasize in the communication and what tone or voice could be used).

### **During:**

 create draft(s) and experiment with possible product(s) (e.g., develop a first draft that introduces the topic and gives the focus statement, covers each part of the topic, uses details explaining the topic, and ends in a way that gives the viewer, listener, reader a final thought; shape and reshape draft with audience and purpose in mind)

### **English Language Arts 9**

### CC9.3a and CC9.3b (continued)

- confer with others (e.g., articulate hopes for composition and solicit feedback and suggestions from peers and others)
- use language and its conventions to construct message (e.g., use the right level of language for purpose and audience)
- reflect, clarify, self-monitor, self-correct, and use a variety of "fix-up" strategies (e.g., check for active, forward-moving sentences; cut, clarify, and condense)
- acknowledge sources (e.g., acknowledge and cite sources accurately)
- experiment with communication features and techniques (e.g., try creating in a different style for a different audience).

### After:

- revise for content and meaning (adding, deleting, substituting, and rethinking) (e.g., cut information that does not support focus; add information if additional points need to be made; refine so ideas are interesting, colourful, and understood)
- revise for organization (e.g., consider what parts are working together well; review method of development; consider if the opening and closing are appropriate; consider if a written composition reads smoothly and clearly)
- revise for sentence structure and flow (e.g., test and revise sentences for variety, verb choice, and length)
- revise for word choice, spelling, and usage (e.g., consider clarity and quality of words)
- proofread for mechanics and appearance (e.g., check for spelling, usage, and mechanics)
- confer with peers, teacher, or others (e.g., provide meaningful feedback based on specific observations; keep comments positive and constructive)
- polish, practise, and decide how work will be shared and published (e.g., review purpose and consider if the communication succeeds)
- share final product, reflect, consider feedback, and celebrate learning (e.g., prepare a portfolio; submit a manuscript).

CC9.4a and CC9.4b Use pragmatic (e.g., inclusive language that supports people across cultures, genders, ages, and abilities), textual (e.g., strong leads, coherent body, and effective endings), syntactic (e.g., subordination to show more precisely the relationships between ideas), semantic/ lexical/morphological (e.g., both the denotative and connotative meaning of words), graphophonic (e.g., knowledge of spelling patterns and rules to identify, analyze, and correct spelling errors), and other cues (e.g., combine print and visuals to enhance presentations) to construct and to communicate meaning.

Note: Italicized text refers to those indicators that are emphasized at this grade level.

### Indicators

- a. Understand and apply the conventions of oral and written language and the conventions of visual and multimedia texts.
- b. Use and apply language cues and conventions to communicate meaning including:

**Pragmatic:** Demonstrate confidence in using language in a variety of formal and informal contexts, both inside and outside the classroom; use *inclusive language that supports and demonstrates respect for people across cultures, genders, ages, and abilities;* use appropriate language to participate in public events, occasions, or traditions; adjust use of language to suit audiences and purposes; use appropriate register of language (i.e., formal, informal, colloquial); avoid jargon, slang, and clichés; use emotional appeal or persuasive language (e.g., testimonials, emotional appeals, bandwagon effects); use standard Canadian English that follows accepted rules of usage; avoid the personal "I/you" in formal communication; use appropriate register, role, tone, and usage; address communication to a specific audience; ensure voice/tone is appropriate to audience and text type.

**Textual:** Use structures and features of texts including form/genre, artistic devices (e.g., personification, figurative language including similes and metaphors, exaggeration, symbolism), elements (e.g., point of view, conflict, theme, supporting arguments) and text features (e.g., credits, headings, diagrams, columns, sidebar, pull-quotes); use a range of standard forms for texts including paragraphs and multi-paragraph compositions; use appropriate point of view (including third person) for purpose; use organizational patterns within texts (chronological, enumerative, procedural, problem/solution, cause/effect, comparison/contrast); craft strong leads, coherent bodies, and effective conclusions; maintain focus and ensure unity and coherence in text from beginning to end; use effective transition words; include covering page and list of references; use language and techniques to create a dominant impression, mood, tone, and style.

**Syntactical:** Ensure that sentences are complete, interesting, and on topic; use clear sentence structures that contain a verb and its subject (average spoken sentence length – 10.5 words; average length of sentences in freewriting – 10.2; in rewriting – 9.8); combine sentences to form compound and complex sentences for variety, interest, and effect; use complete sentences with appropriate subordination and modification; use subordination to show more precisely

### CC9.4a and CC9.4b (continued)

the relationship between ideas (e.g., because, although, when) and to avoid a string of compound sentences; make sentences more precise by reducing a main idea (clause) to a subordinate idea (clause); reduce, when appropriate, a subordinate clause to a phrase or single word; recognize that *effective co-ordination, subordination, and apposition of ideas make sentences clear and varied;* recognize and use parallel structure or balanced sentences for parallel ideas; use active versus passive verbs; vary sentence beginnings; ensure agreement of subjects, verbs, and pronouns; use correct pronouns acting as subjects or objects (e.g., "Him and his brother..."); correctly place qualifiers; use effective capitalization and punctuation including periods, commas, semicolons, quotation marks, colons, dashes, and hyphens; punctuate correctly titles of various media.

Semantic/Lexical/Morphological: Use words that are appropriate for audience, purpose, and context and capture a particular aspect of intended meaning; use specific words and synonyms for variety; use common homonyms (e.g., through/threw) and often confused words (e.g., affect/ effect) correctly; avoid overused and misused words (e.g., irregardless, anyways, among/between); consider both the denotative and connotative meaning of words; avoid wordiness, mixed metaphors, or "fancy" words; use reference tools including dictionaries, thesauri, and handbooks to determine meaning of words; check spelling, and verify usage; recognize and use words figuratively and for imagery; spell most words correctly using Canadian spelling; use a variety of strategies and resources to learn the correct spelling of words; use knowledge of spelling generalizations; demonstrate and use new vocabulary appropriately.

**Graphophonic:** Enunciate clearly and carefully, and correctly pronounce words with proper emphasis; use knowledge of a range of spelling patterns, including sound-symbol relationships and rules, to help *identify, analyze, and correct spelling errors*.

**Other Cues:** Use volume and presentation techniques appropriate to audience and purpose; use appropriate non-verbal cues (including gestures, physical movements, facial expressions, eye contact, and body language), sound effects, visuals, and multimedia aids to enhance presentation; *combine print and visuals to enhance presentations;* use printing (e.g., for labels on a map) and cursive writing (e.g., for writing a report) appropriate to purpose; write legibly with appropriate speed and control; arrange and balance words and visuals as well as fonts (typefaces/print) in order to send a coherent and clear message to specific audiences; ensure that graphics, sound, and technology enhance representations.

### **English Language Arts 9**

### Outcomes

CC9.5a Create and present a variety of visual and multimedia presentations to best represent message for an intended audience and purpose.

CC9.5b Create and present a variety of visual and multimedia presentations including addressing various audiences for one proposal.

### Indicators

- a. Explore ideas and express understanding using various visual and other representational techniques (e.g., storyboarding, scripting, concept mapping).
- b. Analyze, organize, and convert information into different forms (e.g., charts, graphs, drawings, movement).
- c. Create multimedia presentations to communicate information using resources such as overhead projectors, computers, recorders, and other presentation software.
- d. Integrate a variety of media (e.g., sound effects, mime, graphics, physical movement, short video clip) into oral and written representations to enhance the message.
- e. Use visual aids, media, and other technology to support oral presentations.
- f. Include visual aids by employing appropriate technology to organize and record information on charts, maps, and graphs.
- g. Experiment with representing in a variety of familiar and unfamiliar forms (e.g., video documentary on social issue, comic strip).
- h. Create, edit, and use sound files.
- i. Create, edit, and use video files.
- j. Adapt a print work to another medium (e.g., design a book jacket to sell the same novel to children, teens, or adults).
- k. Experiment with the use of technology in communicating for a range of purposes with a variety of audiences.

CC9.6a and CC9.6b Use oral language to interact purposefully, confidently, and appropriately in a variety of situations including participating in one-to-one, small group, and large group discussions (e.g., prompting and supporting others, solving problems, resolving conflicts, building consensus, articulating and explaining personal viewpoint, discussing preferences, speaking to extend current understanding, and celebrating special events and accomplishments).

CC9.7a and CC9.7b Use oral language intentionally to express a range of information and ideas in formal and informal situations including dramatic readings of poems, monologues, scenes from plays, and stories and presenting reasoned arguments of opposing viewpoints.

### Indicators

- a. Use talk to explore own and others' ideas and to express understanding.
- b. Read aloud short prose passages to support a point.
- c. Participate in dramatic speaking experiences such as role plays and dramatic readings.
- d. Give oral presentations to different audiences for various purposes, such as summaries, narratives, persuasive topics, inquiry projects, and impromptu and dramatic speeches.
- e. Demonstrate respect for the needs, rights, and feelings of others.
- f. Establish a controlling impression or coherent thesis that conveys a clear and distinctive perspective on the subject and maintain a consistent tone and focus through the presentation.
- g. Support a position acknowledging opposing views.
- h. Organize ideas in appropriate format and sequence ideas and information clearly and logically.
- i. Move smoothly and logically from one point to another.
- j. Adjust language and tone to suit audience, purpose, and situation.
- k. Adjust volume, tone, pitch, and pace of speech to create effect and enhance communication.
- I. Use gestures, facial expressions, visual aids, and other nonverbal cues effectively to enhance meaning of talk.

m.Hold audience's attention.

- n. Present ideas and opinion in response to a topic or presentation.
- o. Apply rules for co-operative or whole class debate and discussion on controversial issues.
- p. Solve a problem or understand a task through group cooperation.
- q. Define group roles using consensus to ensure task is understood and completed.
- r. Analyze oral statements made by self and others.
- s. Generalize from several comments and points made.
- t. Experiment with speaking in formal situations (e.g., debates, meetings, presentation to an unfamiliar audience).

CC9.8a Write to describe (a profile of a character), to narrate (a narrative essay), to explain and inform (a researched report), and to persuade (a review).

CC9.8b Write to describe (a description of a scene), to narrate (a personal essay), to explain and inform (a multi-paragraph letter), and to persuade (a letter to the editor).

CC9.9a and CC9.9b Experiment with a variety of text forms (e.g., debates, meetings, presentations to unfamiliar audiences, poetry, précis, short script, advice column, video documentary, comic strip) and techniques (e.g., tone, persona, point of view, imagery, dialogue, figurative language).

### Indicators

- a. Prepare compositions (including essays), reports, presentations, and inquiry or research projects with adequate detail for audience understanding.
- b. Experiment with and use memorable language effectively.
- c. Experiment with different personas.
- d. Seek out teachers, peers, and others with specific strengths for writing conferences.
- e. Design and publish documents by using publishing software and graphics programs.
- f. Write clear and focused narrative, descriptive, expository, and persuasive essays (e.g., 1,500 words).
- g. Write response to texts to demonstrate a comprehensive grasp of the significant ideas of literary texts and support important ideas and viewpoints through accurate and detailed references to the text, and demonstrate awareness of the author's use of language.
- h. Apply knowledge and strategies for composing pieces in a variety of forms/genres (e.g., descriptive, narrative, expository, persuasive, poetic, script).
- i. Write texts that relate clear ideas or events in a coherent manner using specific details.
- j. Create **narrative** texts (e.g., personal narrative, short story) as follows:
  - locate scenes and incidents in specific places
  - describe with concrete sensory details the sights, sounds, and smells of the scene and the specific actions, movements, and feelings of the characters (use interior monologue to depict characters' feelings)
  - employ narrative and descriptive devices (e.g., relevant dialogue, specific action, physical description, comparison or contrast)
  - develop narrative systematically leading to a climax or conclusion
  - reveal the significance of and the subject's attitude about the incident, event, or situation.
- k. Create **expository, informational, and procedural** texts (e.g., a research report, a consumer letter) as follows:
  - pose relevant questions to limit scope of presentation
  - introduce the purpose and define a thesis
  - develop topic with important facts, details, examples, and explanations from multiple authoritative sources

CC9.8a, CC9.8b, CC9.9a, and CC9.9b (continued)

- include several paragraphs or sections organized in logical sequences
- use transitions
- organize and display information on charts, maps, and graphs
- offer conclusion(s)
- anticipate and address viewer's, listener's and reader's potential misunderstandings, biases, and expectations.
- I. Create **descriptive** texts (a profile of a character) as follows:
  - present a clear and colourful picture of the person
  - include sensory details and vivid words
  - use dialogue when appropriate
  - develop a logical order (e.g., background, physical description).
- m. Create **persuasive** texts (e.g., a persuasive essay, a letter to the editor) as follows:
  - include a well-defined thesis (i.e., one that makes a clear and knowledgeable judgement)
  - state a position clearly and convincingly
  - provide support by fact, reasons, examples, explanations, and evidence to support position
  - differentiate fact from opinion and support argument with detailed reasoning and examples
  - structure ideas and arguments in a sustained and logical fashion
  - maintain a reasonable tone
  - address viewer's, listener's, or reader's concerns, biases, expectations, and counterclaims.
- n. Experiment with a variety of forms (e.g., poetry, letters, short scripts, advice column) and techniques (e.g., tone, point of view, imagery, dialogue, figurative language).

Assess and Reflect on Language Abilities (AR). Students will extend their abilities to assess and reflect on their own language skills, discuss the skills of effective viewers, representers, listeners, speakers, readers, and writers, and set goals for future improvement.

#### Outcomes

#### Indicators

AR9.1a and AR9.1b Assess personal strengths and needs as a viewer, listener, reader, representer, speaker, and writer and contributions to the community of learners, and develop goals based on assessment and work toward them.

AR9.2a and AR9.2b Assess own and others' work for clarity, correctness, and impact.

- a. Evaluate and modify own roles in group interactions in a variety of contexts.
- b. Establish and use relevant criteria and relevant vocabulary to evaluate group process and personal contributions and propose suggestions for development.
- c. Use criteria/rubric to evaluate oral presentations including purpose, delivery techniques, content, visual aids, body language, and facial expressions.
- d. Monitor progress in achieving language communication goals.
- e. Reflect on attainment of personal goals for effective language learning and use.
- f. Review and refine speaking, writing, and other representing skills and strategies, through reflection, feedback, and self-assessment.
- g. Determine personal language strengths.
- h. Determine personal language learning goals.
- i. Articulate performance related to viewing, listening, and reading processes and strategies and reflect on growth as viewer, listener, and reader of texts of increasing complexity.
- j. State appropriate and achievable improvement goals based on self-analysis; choose and apply strategies appropriate to improvement goals and reflect on progress in achieving those goals.
- k. Use criteria to examine qualities of own and others' work.

### **Assessment and Evaluation of Student Learning**

Assessment and evaluation require thoughtful planning and implementation to support the learning process and to inform teaching. All assessment and evaluation of student achievement must be based on the outcomes in the provincial curriculum.

Assessment involves the systematic collection of information about student learning with respect to:

- $\blacksquare$  achievement of provincial curricula outcomes
- $\ensuremath{\boxtimes}$  effectiveness of teaching strategies employed
- $\boxdot$  student self-reflection on learning.

Evaluation compares assessment information against criteria based on curriculum outcomes for the purpose of communicating to students, teachers, parents/caregivers, and others about student progress and to make informed decisions about the teaching and learning process. Reporting of student achievement must be based on the achievement of curriculum outcomes.

There are three interrelated purposes of assessment. Each type of assessment, systematically implemented, contributes to an overall picture of an individual student's achievement.

**Assessment for learning** involves the use of information about student progress to support and improve student learning, inform instructional practicess and:

- is teacher-driven for student, teacher, and parent use
- · occurs throughout the teaching and learning process, using a variety of tools
- engages teachers in providing differentiated instruction, feedback to students to enhance their learning, and information to parents in support of learning.

**Assessment as learning** actively involves student reflection on learning and monitoring of her/his own progress and:

- supports students in critically analyzing learning related to curricular outcomes
- is student-driven with teacher guidance
- occurs throughout the learning process.

**Assessment of learning** involves teachers' use of evidence of student learning to make judgements about student achievement and:

- provides opportunity to report evidence of achievement related to curricular outcomes
- occurs at the end of a learning cycle using a variety of tools
- provides the foundation for discussions on placement or promotion.

The following pages show a sample holistic rubric for assessment and evaluation of the Comprehending and Responding, Composing and Creating, and Assessing and Reflecting goals for English language arts.

Comprehend and Respond (CR) Goal 1 Viewing, Listening, and Reading Assessment and Evaluation Criteria Holistic Rubric		
Level 6	Comprehends almost all of what is viewed, heard, and read and demonstrates a <b>significant</b> recall and thorough and insightful understanding of ideas, information, concepts, and/or themes.	
Level 5	Comprehends most of what is viewed, heard, and read and demonstrates a <b>good</b> recall and clear understanding of ideas, information, concepts, and/or themes.	
Level 4	Comprehends most of what is viewed, heard, and read and demonstrates an <b>adequate</b> recall and an adequate understanding of ideas, information, concepts, and/or themes.	
Level 3	Comprehends the basic ideas of what is viewed, heard, and read and demonstrates only <b>limited</b> recall and a general understanding of ideas, information, and/or themes.	
Level 2	Comprehends some of what is viewed, heard, and read and demonstrates an <b>inadequate</b> recall or limited understanding of ideas, information, concepts, and/or themes.	
Level 1	Comprehends little or nothing of what is viewed, heard, and read and demonstrates <b>little or no</b> recall or understanding of ideas, information, concepts, and/or themes.	

### Compose and Create (CC) Goal 2 Representing, Speaking, and Writing Assessment and Evaluation Criteria **Holistic Rubric** Level 6 The visual, multimedia, oral, or written composition is original and insightful. (Product is well-crafted, fully developed, and appropriate to purpose and audience. The student demonstrates confident control of the language elements of composition and presentation. Planning is evident, and the composition or presentation comes together as a secure whole. The few errors in mechanics are likely the result of risk taking.) Level 5 The visual, multimedia, oral, or written composition is clear and thoughtful. (Product is fully developed and appropriate to purpose and audience. The student controls the language elements and techniques effectively. Planning is evident and the composition seems complete. The few mechanical errors do not impede communication.) Level 4 The visual, multimedia, oral, or written composition is clear and straightforward. (Product is adequately developed, appropriate to purpose, and shows some awareness of audience. The student demonstrates control over the language elements and techniques. Planning identifies main ideas. Minor errors, though noticeable, do not impede audience understanding.) Level 3 The visual, multimedia, oral, or written composition is satisfactory but unrefined. (Product is understandable but uneven in its development. It maintains the purpose on a basic level, but may not show awareness of audience. The student shows a basic control over the language elements and techniques. Some errors in mechanics may impede understanding.)

Level 2	The visual, multimedia, oral, or written composition is <b>limited and over generalized</b> .	
	(Product demonstrates uneven/uncertain control over the language elements relative to the purpose. It may not show awareness of audience. The student shows some control over the language elements and techniques, but attempts at complicated or sophisticated structures and variety results in awkwardness and/or obscured meaning. Less than adequate planning results in inconsistent development. Frequent mechanical errors impede understanding.)	
Level 1	The visual, multimedia, oral, or written composition is <b>unfocused and unclear</b> . (Product is difficult to follow. The purpose is unclear, and the subject may be off topic. Evidence of planning is absent. The composition shows an uncertain grasp of the basic language elements relative to the purpose. Sentences are incomplete, run-on, or simple in structure. Frequent mechanical and structural errors impede understanding.)	

### Assess and Reflect (AR) Goal 3 Viewing, Listening, and Reading Assessment and Evaluation Criteria Holistic Rubric

Level 6	<b>Executes task-relevant strategies</b> before, during, and after a viewing, listening, or reading task; monitors use of strategies; explains which strategies are being used and why these strategies are being used; models strategies for others; explains what to do when comprehending and responding; identifies own strengths and learning targets; explains own strategies for improvement.	
Level 5	<b>Feels confident using task-relevant strategies</b> before, during, and after a viewing, listening, or reading task in a variety of situations; utilizes a repertoire of strategies spontaneously and switches easily from one to another as determined by needs; may have difficulty explaining precisely the strategies to others.	
Level 4	<b>Demonstrates an awareness of a range of task-relevant strategies</b> before, during, and after viewing, listening, or reading; senses when there is a comprehension breakdown and makes an effort to correct; uses a repertoire of responding behaviours but these may be hindered by comprehension breakdown.	
Level 3	Is able to use, with practice and teacher support, some important before, during, and after viewing, listening, or reading strategies; understands the task and the necessary strategies but doe not always deploy the strategies when they are needed; may not alternate or change strategies smoothly to have comprehension but can do so with support; responding behaviours may not be a well developed.	
Level 2	<b>Is able to use a few key before, during, and after</b> viewing, listening, and reading strategies with teacher direction but does not always benefit from the strategies or apply them to new tasks; struggles to determine own needs and to select appropriate strategies; comprehension problems may hinder responding behaviours.	
Level 1	<b>Requires repeated modelling</b> of before, during, and after viewing, listening, and reading strategies and requires continuous coaching on when and how to use them.	

Goal 3	nd Reflect (AR) nting, Speaking, and Writing Assessment and Evaluation Criteria Rubric	
Level 6	<b>Executes task-relevant strategies before, during, and after</b> a representing, speaking, or writing task; monitors use of strategies; explains which strategies are being used and why these strategies are being used; models strategies for others; explains what to do when composing and creating; identifies own strengths and learning targets; explains own strategies for improvement.	
Level 5	<b>Feels confident using task-relevant strategies before, during, and after</b> a representing, speaking, or writing task in a variety of situations; utilizes a repertoire of strategies spontaneously uses strategies and aspects of the process spontaneously but not always able to explain what and why; identifies own strengths and possible learning targets.	
Level 4	<b>Demonstrates an awareness of a range of task-relevant strategies before, during, and after</b> representing, speaking, or writing; uses only some strategies appropriately or with confidence and independence; understands the task and the key strategies needed to complete the task successfully; has strengths but not assurance.	
Level 3	Able to use, with practice and teacher support, some important before, during, and after representing, speaking, or writing tasks; understands the task and the necessary strategies but does not always deploy the strategies when they are needed; is developing strengths.	
Level 2	Able to use only a few key before, during, and after representing, speaking, or writing strategies without teacher direction but may seldom benefit from the strategies or apply them to new tasks; few strengths.	
Level 1	<b>Requires repeated modelling of before, during, and after</b> representing, speaking, and writing strategies and requires continuous coaching on when and how to use them; lacks independence and strategies to carry out task.	

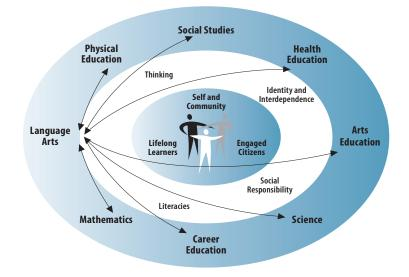
	Sample Student Learning Tactic Targets			
	Holistic Rubric			
	Comprehend and Respond	Compose and Create	Assess and Reflect	
Level 4	I understand almost all of what I view, hear, and read. I can explain the explicit and implicit messages in a text. I can explain how the ideas are organized and how the conventions and techniques achieve a particular effect. I can provide an insightful interpretation and give strong evidence to support my response.	My compositions and presentations are original and insightful. The message demonstrates a deep understanding of the subject matter. It is well-crafted, fully developed, coherent, and appropriate to my purpose and audience. The language is consciously well chosen and well used.	I can confidently explain, monitor, and use a range of strategies before, during, and after I view, listen, read, represent, speak, and write. I can explain and model these strategies for others. I can also set goals to improve.	
Level 3	I have a clear understanding of what I view, hear, and read. I understand the overall message, key ideas, and their supporting details. I have a clear understanding of how the text is organized and recognize the key conventions and techniques used to achieve an effect. I can provide a thoughtful interpretation and give reasonable evidence to support my response. I try to set goals to improve.	My compositions and presentations are clear and thoughtful. The message has a clear focus, and the details are relevant and appropriate for the audience and purpose. The message is sufficiently developed and logically sequenced. The language is appropriate, clear, and substantially correct.	I can confidently use a range of strategies before, during, and after I view, listen, read, represent, speak, and write. I understand the task and can use my strategies to successfully complete it. I cannot always precisely explain my strategies to others.	
Level 2	I understand most of what I view, hear, and read. I understand most of the important ideas and details that support them. I recognize how the ideas are organized and the key conventions and techniques that are used. I give an adequate interpretation and provide some evidence to support it.	My compositions and presentations are clear and straightforward. The message is focused and the details appropriate for the audience and purpose. The message is planned and has a good sequence. The language is appropriate, clear, and substantially correct.	I can use and explain a number of the important strategies that I use before, during, and after I view, listen, read, represent, speak, and write. I understand the task and know how to use most of the strategies that I will need to complete the task successfully.	
Level 1	I understand some of what I view, hear, and read but can't recall most of it. I do not always understand the conventions and techniques that are used. I usually give a simple or inadequate interpretation and give little evidence to support it.	My compositions and presentations are basic. They are not well planned or presented. The message is not always clear or well organized. The language is acceptable but not always clear, correct, or appropriate for my audience and purpose.	I can use and explain a few strategies that I use before, during, and after I view, listen, read, represent, speak, and write. I do not always understand the task or know which strategies I will need to use to complete it successfully.	

See the Ministry of Education website for additional rubrics that provide criteria for assessment and evaluation of each of the three goals for English language arts.

### **Connections with Other Areas of Study**

Although some learning outcomes or subject area knowledge may be better achieved through discipline-specific instruction, deeper understanding may be attained through the integration of the disciplines. Some outcomes for each area of study complement each other and offer opportunities for subjectarea integration. Integrating language arts with another area of study can help students apply their language skills and strategies and deepen the breadth and depth of their language learning.

By using a particular context and identifying a common theme to use as an organizer, the outcomes from more than one subject area can be achieved and students can make connections. Integrated, interdisciplinary instruction in a thematic unit, however, must be more than just a series of activities. An integrated unit must facilitate students' learning of the related disciplines and their understanding of the conceptual connections. The unit must address each individual subject area's outcomes and ensure that in-depth learning occurs. If deep understanding is to occur, the unit cannot be based on superficial or arbitrarily connected activities (Brophy & Alleman, 1991). The outcomes and activities of one area of study must not be obscured by the outcomes or activities of another area of study (Education Review Office, 1996, p. 13).



See the Ministry of Education website for suggestions regarding opportunities where topics, concepts, and outcomes for different areas of study might be integrated.

### Glossary

**Contexts** are broad organizers for balancing an English language arts program by ensuring different perspectives and ways of knowing are included at each grade level. All instructional units should be related to one or more of the five contexts identified in the English language arts curriculum. The five contexts are (i) personal and philosophical, (ii) social, cultural, and historical, (iii) imaginative and literary, (iv) communicative, and (v) environmental and technological. These contexts also allow for interdisciplinary integration.

**Convention** is an accepted practice or agreed-upon rule in spoken, written, or representational language.

**Cueing Systems** are sets of cues or clues built into the structure or patterns of language and communication texts.

**Discourse** is a continuous stretch of communication longer than a sentence.

**Efficacy** is producing or ensuring the desired effect; power or capacity to produce desired effect; effectiveness in operation; effective as a means of addressing an issue, question, challenge, or problem.

**Genre** is an identifiable category used to classify texts, usually by form, technique, or content (e.g., novel).

**Grade-appropriate Texts** are oral, visual, multimedia (including electronic), and print texts designated as being appropriate for shared, guided, and independent viewing, listening, and reading at a specific grade level. These texts are intended to reflect curriculum outcomes at different levels of difficulty, in different genres, and from different cultural and social perspectives.

**Gradual Release of Responsibility (Scaffolding)** is instructional support that moves students in stages from a high level of teacher support to independent practice.

**Graphic Organizer** is a visual means by which the relationships between and among ideas are portrayed (e.g., a Venn diagram).

**Graphophonic cues and conventions** refer to the sounds of speech (phonology) and how these sounds are organized in patterns, pronounced, and graphically represented (spelled).

**Indicators** are representative of what students need to know and/or be able to do in order to achieve an outcome. Indicators represent the breadth and the depth of the outcome. The list provided in the curriculum is not an exhaustive list. Teachers may develop additional and/or alternative indicators but those teacher-developed indicators must be reflective of and consistent with the breadth and depth that is defined by the given indicators.

**Inquiry** involves students in some type of "research" on a specific topic, problem, or issue for learning and action. Inquiry is a way of opening up spaces for students' interests and involving them in as many different aspects of a topic, problem, or issue as students can find.

**Language Literacy**, in a contemporary view, is broader and more demanding than the traditional definitions that were limited to the ability to read and write. Literacy now includes the capacity to accomplish a wide range of viewing, listening, reading, representing, speaking, writing, and other language tasks associated with everyday life. It is multimodal in that meaning can be represented and communicated through multiple channels - linguistic (including print), visual, audio, and multimedia (including digital media).

**Listening** is attending to and getting meaning from what is heard using cognitive processing including associating ideas, organizing, imagining, and appreciating what is heard; the receptive form of oral language.

**Metacognition** is the ability to think about and reflect on one's own thinking and learning processes.

**Multimedia Texts** are texts that use a combination of two or more media (i.e., audio, images, video, animation, graphics, print text, digital applications). Multimedia texts can encompass interactive texts and complex interactive simulations.

**Other Cues and Conventions** associated with effective communication include handwriting, font choices, graphics, illustrations, layout, and additional enhancements such as colour, sound, and movement.

**Outcome** is a statement of what students are expected to know and be able to do by the end of a course in a particular area of study at a particular grade level. Outcomes are not optional.

**Portfolio Assessment** is a compilation of evidence collected over time of a student's learning. It demonstrates the student's efforts, progress, and achievement. A portfolio can be cumulative, working/developmental, or showcase in nature.

**Pragmatic cues and conventions** refer to the style of language that is used in a given context and take into consideration the communication purpose, situation, and audience. The pragmatic cueing system is often considered to be the social aspect of language.

**Questions for Deeper Understanding** are questions that are thought provoking, probe a matter of considerable importance, and require movement beyond present understanding and studying. They often lead to other questions posed by students.

**Reading** is an interactive-constructive process in which readers comprehend, interpret, and respond to print text using the cues and conventions of that text.

**Register** (language) is a socially defined variety of language such as conversational, informal, formal, frozen, or slang.

**Representing** is conveying information or expressing oneself using verbal or written means as well as non-verbal visual means such as drawings, models, graphics, photography, dramatization, video, or physical performance.

**Rubrics** offer criteria that describe student performance at various levels of proficiency. They provide guidelines for judging quality and make expectations explicit. Holistic (yield a single score or rating) and analytic (yield feedback on specific dimensions or features) rubrics can be used to judge the degree, understanding, or proficiency revealed through students' products or presentations.

Semantic, Lexical, and Morphological Cues and Conventions refer to the meaning and structure of words.

Skill is an acquired ability to perform well and proficiently.

**Speaking** is the act of communicating through oral language. It is the act of transmitting and exchanging information, ideas, and experiences using oral language in formal and informal situations. Speech is the expressive form of oral language.

**Strand** is one of the core elements of an integrated English language arts program. The six language strands identified in this curriculum are viewing, listening, reading and representing, speaking, and writing.

**Strategy** is a systematic plan for solving a problem or executing a task.

**Syntactical cues and conventions** refer to the structure (word order) and parts of sentences, and the rules that govern the sentences (e.g., subject-verb agreement).

**Text** is any form of communication, whether oral, written, visual, or multimedia (including digital media), that constitutes a coherent, identifiable unit or artefact (e.g., poem, poster, conversation, model) with a definable communicative function. It refers to printed communications in their varied forms; oral communicating, including conversations, speeches, dramatizations; and visual communications such as illustrations, video, and computer displays.

**Textual cues and conventions** refer to the type or kind of text and the features that are associated with its organization.

**Theme** is an overarching idea, question, or topic that is developed in a unit and provides a focus and frame for the unit. The theme acts as a unifying concept through which all the content, skills, strategies, materials, and actions for both teachers and students can be organized.

**Unit (an instructional unit)** is a focused and organized block of time that helps students through a variety of experiences, lessons, and texts. It is planned to help students achieve a set of outcomes for an area of study. A multi-genre thematic or topical unit is built around a theme or topic and includes a range of oral, visual, multimedia (including electronic), and print texts. A multi-genre inquiry unit is built around important questions or issues that students want to learn more about through research. A genre unit is focused on a specific genre of text (e.g., narrative) and an author unit is focused on the work of a particular author or illustrator.

**Viewing** is attending to and getting meaning from communication conveyed by visual representation including pictures, signs, video, charts, drawings, diagrams, sculptures, mime, tableau, drama/dance, and performances.

WCPM stands for Words Correct per Minute.

**Writing** is a recursive process of recording language graphically by hand or other means to explore and communicate ideas, information, and experiences. The writing process consists of many aspects including planning, drafting, revising, and publishing.

### References

- Adler, R. R. & Vendeventer, J. J. (1989). *Writing together: A peer-editing approach to composition*. Dubuque, IA: Kendall/Hunt, 248.
- Beck, I. L., McKeown, M. G., Hamilton, R. L., & Kucan, L. (1997). *Questioning the author: An approach for enhancing student engagement with text*. Newark, DE: International Reading Association.
- Brophy, J. & Alleman, J. (1991). A caveat: Curriculum integration isn't always a good idea. *Educational Leadership*, 49, 66.
- Buehl, D. (2001). *Classroom strategies for interactive learning* (2nd ed.). Newark, DE: International Reading Association.
- Calkins, L. M. (1994). The art of teaching writing (2nd ed.). Portsmouth, NH: Heinemann.
- Carr, E. M. & Ogle, D. (1987). K-W-L plus: A strategy for comprehension and summarization. *Journal* of *Reading*, 30, 626-631.
- Cox, C. (1999). *Teaching language arts: A student- and response-centered classroom*. Boston, MA: Allyn & Bacon.
- Cunningham, J. (1982). Generating interactions between schemata and text. In J. Niles & L. Harris (Eds.). *Thirty-first yearbook of the national reading conference*, 42-47. Washington, DC: National Reading Conference.
- Daniels, H. (1994). *Literature circles: Voice and choice in the student-centered classroom*. York, ME: Stenhouse.
- Davey, B. (1983). Think aloud modeling the cognitive process of reading comprehension. *Journal* of *Reading*, 27, 44-47.
- Eanet, M. & Manzo, A. (1976). R.E.A.P. A strategy for improving reading/writing study skills. *Journal of Reading*, 19, 647-652.
- Education Review Office. (1996). Science in schools Implementing the 1995 science curriculum (5). Wellington: Crown Copyright.
- Eeds, M. & Wells, D. (1989). Grand conversations: An exploration of meaning construction in literary study groups. *Research in the Teaching of English*, 23, 4-29.
- Forney, M. (1999). *The writing menu: Ensuring success for every student*. Gainesville, FL: Maupin House Publishing.
- Fullan, M., Hill, P., & Crévola, C. (2006). Breakthrough. Thousand Oaks, CA: Corwin Press.
- Goldenberg, C. (1993). Instruction conversations: Promoting comprehension through discussion. *The Reading Teacher*, 46, 316-326.
- Graves, D. & Hansen, J. (1983). The author's chair. Language Arts, 60, 176-183.
- Gregory, G. H. & Chapman, C. (2002). *Differentiated instructional strategies: One size doesn't fit all*. Thousand Oaks, CA: Corwin Press, Inc.

- Harste, J. C. (2000). Six points of departure. Beyond reading and writing: Inquiry, curriculum, and multiple ways of knowing. In Berghoff, B. Egawa, K. A. Harste, J. C. Hoonan, B. T. (Eds.). Urbana, IL: National Council of Teachers of English.
- Harste, J. C., Short, K. B., & Burke, C. L. (1988). *Creating classrooms for authors: The reading-writing connection*. Portsmouth, NH: Heinemann.
- Harvey, S. & Goudvis, A. (2000). Strategies that work: Teaching comprehension to enhance understanding. York, ME: Stenhouse.
- Herber, H. (1978). Teaching reading in content areas (2nd ed.). Englewood Cliffs, NJ: Prentice-Hall.
- Hoyt, L. (2000). Snapshots: Literacy minilessons up close. Portsmouth, NH: Heinemann.
- Jamieson, D. G. & Tremblay, R.E. (2005). *Newsletter*. Ottawa, ON: Canadian Language and Literacy Research Network.
- Kuhlthau, C. C. & Todd, R. J. (2007). *Guided inquiry: A framework for learning through school libraries in 21st century schools*. Retrieved January 28, 2008, from Rutgers University, Center for International Scholarship in School Libraries Website: http://cissl.scils.rutgers.edu/guided\_ inquiry/constructivist\_learning.html.
- Laverick, C. (2002). B-D-A strategy: Reinventing the wheel can be a good thing. *Journal of Adolescent and Adult Literacy*, 46, 144-149.
- Manzo, A. V. (1969). The reQuest procedure. Journal of Reading, 11, 123-126.
- Marzano, R. J. (2007). *The art and science of teaching: A comprehensive framework for effective instruction*. Alexandria, VA: Association for Supervision and Curriculum Development.
- Matchullis, L. & Mueller, B. (1996). Success for all learners: A handbook on differentiating instruction, a resource for kindergarten to senior 4. Winnipeg, MB: Manitoba Education and Training.
- McConnell, S. (1992). Talking drawings: A strategy for assisting learners. *Journal of Reading*, 36, 260-269.
- McTighe, J. & Lyman, F. T. (1992). Mind tools for matters of the mind. In A. Costa, J. Bellanca, & R. Fogarty (Eds.). *If minds matter: A foreword to the future*, 2, 71-90. Palantine, IL: IRI/Skylight Pub.
- Mills, H., & Donnelly, A. (2001). From the ground up: Creating a culture of inquiry. Portsmouth, NH: Heinemann Educational Books, Ltd.
- Moffett, J. & Wagner, B. (1992). Student-centered language arts and reading, K-12: A handbook for teachers. Boston, MA: Houghton Mifflin Co.
- Olson, C. B. (2003). The reading/writing connection: Strategies for teaching and learning in the secondary classroom. Boston, MA: Allyn & Bacon.
- Palincsar, A. S. & Brown, A. L. (1986). Interactive teaching to promote independent learning from text. *The Reading Teacher*, 39, 771-777.

- Perrin, T. (1992). Unleashing your creativity: Become a better, more productive writer. In J. Barker-Sandbrook, (ed.). *Essays: Patterns and perspectives*. Toronto, ON: Oxford University Press.
- Raphael, T. (1986). Teaching question answer relationships, revisited. *The Reading Teacher*, 39, 516-522.
- Readance, J., Bean T., & Baldwin, R. (1989). *Content area reading: An integrated approach* (3rd ed.). Dubuque, IA: Kendall/Hunt.
- Richards, J. C. & Anderson, N. A. (2003). What do I see? What do I think? What do I wonder? (STW): A visual literacy strategy to help emergent readers focus on storybook illustrations. *The Reading Teacher*, 56, 442-444.
- Robb, L. (2006). *Teaching reading*. New York, NY: Scholastic Inc.
- Robinson, F. (1961). *Effective study*. New York, NY: Harper & Row.
- Saskatchewan Learning. (2007). Core Curriculum: Principles, time allocations, and credit policy. Regina, SK: Government of Saskatchewan.
- Saskatchewan Literacy Commission. (2004). A Provincial literacy for Saskatchewan. Regina, SK: Government of Saskatchewan.
- Science Research Associates. (2000). "TQLR," SRA reading laboratory, level 3. Chicago, IL: Science Research Associates, Inc.
- Sebranek, P. & Kemper, D. (1995). *Sourcebook 8000*. Burlington, WI: Write Source Education Publishing House.
- Stauffer, R. (1975). *Directing the reading-thinking process*. New York, NY: Harper & Row.
- Tompkins, G. E. (2004). *50 literacy strategies step by step* (2nd ed.). Upper Saddle River, NJ: Pearson Education.
- Vacca, R. T. & Vacca, J. L. (1999). Content area reading: Literacy and learning across the curriculum. New York, NY: Addison-Wesley Education Publishers Inc.
- Vaughan, J. & Estes, T. (1986). *Reading and reasoning beyond the primary grades*. Boston, MA: Allyn & Bacon.
- Western Canadian Protocol for Collaboration in Basic Education. (1998). *The common curriculum framework for English language arts, kindergarten to grade 12*. Winnipeg, MB: The Crown in right of Governments of Alberta, British Columbia, Manitoba, Northwest Territories, Saskatchewan, and Yukon Territory.
- Whipple, B. (1975). Dynamics of discussion: Grouptalk. Belmont, MA: Porthole Press.
- Wiggins, G. & McTighe, J. (2005). *Understanding by design* (2nd ed.). Alexandria, VA: Association for Supervision and Curriculum Development.
- Wiggins, G. & McTighe, J. (2007). Schooling by design: Mission, action, and achievement. Alexandria, VA: Association for Supervision and Curriculum Development.
- Wood, K. D. (1994). *Practical strategies for improving instruction*. Columbus, OH: National Middle School Association.

### **Feedback Form**

The Ministry of Education welcomes your response to this curriculum and invites you to complete and return this feedback form.

### Document Title: English Language Arts Grade 9 Curriculum

1. Please indicate your role in the learning community

🗌 parent	teacher	resource teacher		
guidance counsellor	school administrator	school board trustee		
teacher-librarian	school community council member			
other				
What was your purpose for looking at or using this curriculum?				

2. a) Please indicate which format(s) of the curriculum you used:

print

online

b) Please indicate which format(s) of the curriculum you prefer:

print

online

3. How does this curriculum address the needs of your learning community or organization? Please explain.

### 4. Please respond to each of the following statements by circling the applicable number.

The curriculum content is:	Strongly Agree	Agree	Disagree	Strongly Disagree
a. appropriate for its intended purpose	1	2	3	4
b. suitable for your learning style (e.g., visuals, graphics, texts)	1	2	3	4
c. clear and well organized	1	2	3	4
d. visually appealing	1	2	3	4
e. informative	1	2	3	4

## **English Language Arts 9**

 Explain which aspects you found to be: Most useful:

Least useful:

6. Additional comments:

7.	Optional:	
	Name:	
	School:	
	Phone:	Fax:

Thank you for taking the time to provide this valuable feedback.

Please return the completed feedback form to:

Executive Director Curriculum and E-Learning Branch Ministry of Education 2220 College Avenue Regina SK S4P 4V9 Fax: 306-787-2223